

Media Information

Credentials: All media representatives covering Rowdies soccer on a seasonal basis should obtain a photo I.D. credential for the 1984 season. Such credentials can be obtained by contacting the Rowdies PR office. Any member of the working media not in possession of a season pass can obtain a single game credential by 1) reserving the pass with the Rowdies PR office two days in advance of the game and 2) presenting appropriate media identification at the game. Reserved credentials will be left at the Tampa Stadium press gate (south-west end of the stadium).

Photographers: All photographers are asked to abide by the marked field lines - restricting all movement on the west sidelines and allowing only passage directly behind the goals. Photographers are restricted from lockerroom access unless cleared by the Rowdies PR office. Any assignments requiring either proximity to the team benches or lockerroom access should be registered with the Rowdies PR office before the game.

Press Box: The Rowdies use the first level (PB 1) of the Tampa Stadium press box for all members of the working press, except live broadcasts, which are located on PB 2. Three courtesy phones are located on PB 1. Refreshments are served on PB 2. All media members except photographers are asked to stay in the press box until the last 15 minutes of the game. Family members or friends are not permitted in the press box.

Copy Transmission: The Rowdies make available for media use a Xerox telecopier at every game. Representatives from Am-Fax will also be present upon request.

Lockerrooms: Admission to lockerrooms after the game is governed by issued credentials. Members of the working press will be admitted ten minutes after end of game. There is no admission to lockerrooms before the game.

LOCATIONS

Visiting Radio — PB 4

Visiting Radio Phones (813) 875-9674

(813) 875-9782

Visiting TV — PB 2 — Room 3 Visiting Lockerroom — Under south-west vomitory

Visiting Owners Box — PB 1 — Room 1

Home radio — PB 2 — Room 2

Home TV - Observation Deck on both PB 2 and PB 4

Home Lockerroom — Under south-east vomitory Home Owners Box — PB 2 — Room 1

Working Press — PB 1 P.A. — PB 2 — Room 6 Timekeeper — PB 2 — Room 5 PR Director — PB 1

Press Gate - Gate A - West Stands Will Call - South Stands - TSA Office

Marcia Schallert Austin

Director of Communications (813) 920-5865

Mary Collins Communications Secretary

Tampa Bay Rowdies Phone Numbers Office (813) 877-7800 After Hours (813) 879-3131 Media Line (813) 879-0450 Press Box (813) 872-6999 Ticket Office (813) 870-1122

Table of Contents

Media Information inside front co	
Index/Table of Contents	
Staff Directory	2
Rowdies History	5.6
Coaching History	7
Rodney Marsh — The Coach	8.9
The Players	. 10
Tom Boric	. 11
Mike Connell	2,13
Mark Karpun	
Refik Kozic	. 15
Arnie Mausser	17
Wes McLeod	18
Glenn Myernick	
Dave Power	. 20
Neill Roberts	
Peter Roe	. 22
Tatu	
Gregg Thompson Tony Towers	. 24
Perry Van Der Beck	26
Roy Wegerle	27
Steve Wegerle	28
Notes	.29
1983 Records	
1983 Rowdies Game by Game Results	.30
1983 Rowdies Individual Statistics	. 31
1983 Lineup Grid	,33
1983 NASL Playoff Results and Soccer Bowl	34
1983 NASL Leading Scorers and Goalkeepers	34
1983-84 Indoor Records	
Game by Game Results	.36
Individual Statistics	.37
All-Time Roster	20
Rowdies 1984 Roster — Alphabetical/Numerical	,41
Rowdies All-Time Results	,43
Rowdies International Results	49
Rowdies Records	
Rowdies Records At A Glance50	,51
Year by Year Leaders	.52
Rowdies MVP and Most Popular	.53
All-Time Categorical Leaders Rowdies NASL All Stars	53
All-Time Scoring Leaders	55
Individual Records	57
Team Records	59
Playoff Records	60
Attendance Records	60
Rowdies Trivia and Tidbits The Last Time It Happened	
How They Joined the Rowdies	61
1984 Rowdies Birthdays	63
Their Career High	63
League Directory	
1984 NASL Alignment/Playoff Structure	64
Formula For Breaking Standing Ties	65
The Shootout	65
1984 NASL Referees	6/
NASL Staff Directory.	60
Eastern Division	03
Chicago Sting	70
New York Cosmos	71
Toronto Blizzard	73
Western Division	70
Golden Bay	13
San Diego	75
Tulsa	76
Vancouver	77
Bay Area Media Directory	79
For Your Information	80

Staff Directory A Rowdie Place

2225 North Westshore Blvd. Tampa, Florida 33607 Telephone: 813/877-7800 Pinellas: 813/442-0651 Telex: 52-619

Board of Directors	Stella Thayer Robert Blanchard
Executive Staff	Richard Corbett
Head Coach/General Manager Assistant General Manager/Player Personnel Director of Operations Director of Communications Director of Sales Team Business Director Financial Administrator/CPA	Peter Anderson Edward Austin Marcia Schallert Austin Ross Bartow
Special Assistant	
Administrative Staff Bookkeeper Executive Secretary Marketing Secretary Communications Secretary Communications Intern	Shaila Curts Sarbara Ann Menendez Mary Collins Liz Henderson
Receptionist	Pat Scifres Kevin Keelan Yoli Buss Lisa Roop Betsy Culbertson
Team Photographer	Richard Steinmetz Jeanne Kuehner Teil Rev
Team Staff	Noil Walli
Trainer/Equipment Manager	Dr. Robert Courtney Dr. Harold Williamson Dr. Harris McIlwain Nils Hanson
Advisory Board	Joe Abrahams Rod Brooker Bill Coleman Joe D'Azzo Steve Groff Malcolm Harris
	Monsignor Laurence Higgins Jack Lake Richard Leandri Bruce Miller Jack Painter Lorry Paine
	Tom Pepin Farrukh Quraishi Dennis Ross Nancy Scheler
Other Information Stadium	Tampa Stadium
Capacity Playing Surface Dimensions Team Colors	
Television	WXFL-TV (8)
Division	Eastern

The Board of Directors

For the first time in the club's nine year history, the Tampa Bay Rowdies are operating under local ownership. The sale, finalized November 1, transferred majority ownership from nine year owner George Strawbridge, Jr. and minority partners Lamar Hunt and Bill McNutt to Tampa residents Bob Blanchard, Dick Corbett and Stella Thayer. All three made investments in the Rowdies last season but current ownership gives them full control of the NASL franchise.

Stella Thayer

Although all three owners boast strong community ties, Stella Thayer was born and raised in Tampa. Educated at Holland College and Columbia Law School, she is the managing partner of McFarlane, Ferguson, Allison and Kelley. She clerked for the Federal District Judge upon graduation and was the first female law clerk in Federal District Court in Florida.



Today Mrs. Thayer serves on the Board of Directors of the Greater Tampa Chamber of Commerce, is the Vice Chairman of the Hillsborough County Hospital Authority and serves as treasurer for the University of South Florida Foundation.

Bob Blanchard

Bob Blanchard was born in Alicia, Arkansas and educated at Arkansas State University. He is the chairman of the Board of WRB Enterprises, Inc., Rozier Machinery Company in Tampa and Blanchard Machinery in South Carolina.

He is the incoming First Vice President of the Greater Tampa Chamber of Commerce,



a past trustee on the board of the University of Tampa, a member of the Florida State Fair Authority, Foreign Trade Zone Management Board, Tampa Museum Federation Advisory Board and a member of the board of directors of the Tampa YMCA and Goodwill Industries - Suncoast.

Dick Corbett

A New York native, Dick Corbett moved to Tampa five years ago. An honors graduate of Notre Dame University, he continued with his MBA at Harvard. His friendship with league President Howard Samuels dates back to the early 60's when both were involved in national politics. Corbett worked on John F. Kennedy's congression-



al relations staff and served as finance controller for Robert F. Kennedy's 1968 campaign.

He is the owner of the Hall of Fame Inn Golf and Tennis Facility where the Rowdies' headquarters are located. He also has other real estate investments in New York City and Florida, including the International Plaza, a future complex of hotels, offices, retail and recreational amenities for the Tampa International Airport. He is a member of the Tampa Chamber of Commerce and Committee of 100.

Rowdies History

1975

- July 19, 1974, George Strawbridge was awarded the NASL's 16th franchise in Tampa.
- Eddie Firmani was named head coach five days later.
 In October Alex Pringle was the first player signed.
- The team became the "Rowdies" after a "name the team" contest in November.

Indoor

- The Rowdies made their Bay Area Debut on Valentines Day by beating Washington 7-2
- Defeated Baltimore 8-6 to win Eastern Regional, but lost 8-5 to San Jose, in the final, held at San Francisco's Cow Palace.
 - Rowdie Doug Wark honored with championship All-Star status.

Outdoor

- Final record 16-6 to win their division.
- Became NASL champs by defeating Portland 2-0 in the first Soccer Bowl.
- Stewart Scullion chosen as team's Most Valuable Player and Farrukh Ouraishi was Most Popular
- rukh Quraishi was Most Popular.
 Quraishi made first team NASL All-Stars while Stewart Scullion,
 Stewart Jump and John Boyle made second team and John Sissons, Clyde Best, and Derek Smethurst received honorable mentions.
- 12,064 was the average home attendance.

1976

Indoor

- Tampa Bay won the NASL indoor title by beating Rochester 6-4.
- Stewart Scullion and Clyde Best were honored as regional and championship MVP's.
- Arsene Auguste, Clyde Best, Rodney Marsh, Stewart Scullion and Derek Smethurst made the All-Stars.

Outdoor

- 18-6 final record to win Eastern Division Title.
- Derek Smethurst named MVP and Farrukh Quraishi named Most Popular.
- Arnie Mausser, Tommy Smith and Rodney Marsh selected first team All-Stars while Stewart Jump, Derek Smethurst, and Stewart Scullion were voted to second team.
- The average home attendance was 16,452.

1977

Indoor

 NASL didn't sponsor indoor competition, but the Rowdies defeated Ft. Lauderdale in Florida Cup exhibition and set the record for their largest indoor home attendance to date, 6,554 — sellout, against Zenit of Leningrad.

Outdoor

- Eddie Firmani resigned his position of head coach in mid-season.
 - John Boyle replaced temporary Player/Coach Lenny Glover as head coach a week later.
- 14-12 final record to make the playoffs but lost in first round to New York, who went on to win Soccer Bowl.
- Rodney Marsh voted Most Valuable and Most Popular Player.
 Derek Smethurst made first team All-Stars while Arsene Auguste, Rodney Marsh, and Steve Wegerle were honored with second team All-Star status.
- 20,280 average home attendance.

1978

- Gordon Jago was named head coach December 5, 1977.

Indoor

Finished indoor exhibition schedule 6-2.

Outdoor

- Finished with 18-12 record and played in their second Soccer Bowl but fell 3-1 to Cosmos in New York.
 - Rodney Marsh named Most Valuable and Most Popular Player for second consecutive year.
- Rodney Marsh made first team All-Stars while Arsene Auguste and Steve Wegerle were named to the second team.
- Average home attendance was 18,123.

1979

Indoor

- Rowdies split 1-1 in home and home series with MISL Houston Hurricane and placed second in the Budweiser Invitational without losing a game. (Dallas took the title on goal differential.)
- An indoor outdoor tournament with Moscow Dynamo ended the '79 indoor season. They tied outdoors and the Russians won 8-1 indoors.

Outdoor

- Finished 19-11 to claim division title. Took American Conference crown to playoffs and played in their third Soccer Bowl, losing 2-1 to Vancouver.
- Oscar Fabbiani voted MVP, won "Goal of the Year", and led the league in scoring with 25 goals and 8 assists.
- league in scoring with 25 goals and 8 assists.
 Rodney Marsh was voted Most Popular Player for the third consecutive year.
- Mike Connell made first team All-Stars, John Gorman made the second team and Steve Wegerle and Rodney Marsh received honorable mentions.
- Rodney Marsh was honored with an unprecedented testimonial game marking his retirement.
- Average home attendance was 28,546, second best in the league.

1980

Indoor

 Finished 9-3 in NASL's inaugural indoor season and beat Memphis for the first NASL indoor title in a best of three series.

Outdoor

- Finished 19-13 to win Eastern Division Title and make the playoffs for the sixth consecutive year.
- Refik Kozic was named MVP and Mike Connell voted Most Popular.
 - Mike Connell made the NASL All-Star first team, Steve Wegerle made the second and John Gorman made honorable mention.
- Average home attendance was 28,532, second best in the league.
 Largest home attendance to date, 56,389 on July 4, 1980.

1981

Indoor

- Finished 9-9 and failed to make playoffs for first time in their history.
- Steve Wegerle made first team All-Stars.

Outdoor

Finished 15-17, but still made the playoffs.

Tampa Bay was eliminated in the first round by New York.

John Gorman voted MVP and Mike Connell named the Most Popular Rowdie.

John Gorman was named to the first team All-Stars.

Average home attendance was 22,531.

1982

The Rowdies were strengthened in 1982 by an ownership merger with Dallas Tornado, involving Lamar Hunt and Bill McNutt.

Indoor

Finished 11-7 with only one loss at home and charged through playoff action to the indoor finals. But fell to San Diego in the best of three series.

Jurgen Stars, Mike Connell, and Tatu made the first team All-Stars

while John Gorman was voted to second team.

Outdoor

Gordon Jago stepped down as head coach in mid-season and was replaced by Al Miller. Finished 12-20 and failed to make the playoffs for the first time in

Rowdies outdoor history.

Luis Fernando was selected team MVP and Tatu was voted the Most Popular Rowdie.

Pedro DeBrito was picked as the NASL's Rookie of the Year.

Peter Nogly was honored with first team All-Star selection and Mike Connell received an honorable mention.

Average home attendance was 18,507.

1983

Indoor

Won the Grand Prix of Indoor Soccer with a 6-2 record by defeating Le Manic 5-4 in Montreal in the final.

Played a perfect 4-0 non-tournament schedule.

Outdoor

Finished 7-23 and failed to make the playoffs for the second con-

secutive year.

Gregg Thompson was voted NASL Rookie of the Year. He was Tampa Bay's Most Valuable and Most Popular Rowdie. Picture perfect inaugural season included honorable mention All-Star status, too.

Average home attendance was 11,173.

1984

Indoor

A trio of local investors bought the club from original owner George

Strawbridge.

Stella Thayer, Bob Blanchard and Dick Corbett made their first move a memorable one. They hired the most popular player in Rowdies history as their head coach and general manager. Ownership was finalized the first week in November and Rodney Marsh came on board the next.

Forced to play a hastily thrown together season, the Rowdies struggled to a 9-23 final record, failing to qualify for post season

action.

Rowdies Coaching History

Eddie Firmani: (Head Coach 1975 to 1977)

Regular Season Record		Playoff Record	International Record
1975	16-6	3-0	
1976	18-6	1-1	2-1-0
1977	7-3	0-0	0-0-2
Totals:	41-15	4-1	2-1-2

Honors: League Championship ('75); Two division titles ('75, '76); NASL Coach of the Year (1976); Indoor league runner-up in '75, and indoor champion in '76.

Lenny Glover: (Interim Player/Coach - 1977)

Regular Se	eason Record	Playoff Record	International Record
1977 0-1		0-0	
Totals:	0-1	0-0	

John Boyle (Head Coach 1977)

Regular Se	eason Record	Playoff Record	International Record
1977 7-8		0-1	0-1-1
Totals:	7-8	0-1	0-1-1

Gordon Jago (Head Coach 1978 to 1982)

Regular Season Record	Playoff Record	International Record
1978 18-12	3-3	1-0-0
1979 19-11	5-2	0-1-0
1980 19-13	3-1	1-3-3
1981 15-17	3-2	THE REAL PROPERTY AND ADDRESS OF THE
1982 10-13	r Book Side	Manufector (18000e AM
Totals: 81-66	14-8	2-4-3

Honors: Two Soccer Bowl appearances (1978-79); two division titles (1979-80); Indoor league title (1979-80).

Kevin Keelan: (Interim Coach - 1982)

Regular Se	eason Record	Playoff Record	International Record
198	2 0-1	pre pouce. Trouble hours	He sect 2.17 (2A)
Totals:	0-1	tha Aloct Boundar	Pute ST Ime TTO!

Al Miller (Head Coach 1982-1983)

Regular S	eason Record	Playoff Record	International Record
198	2 2-6	0-0	0-3
198	3 7-23	0-0	1-1
Totals:	9-29	0-0	1-4

Rodney Marsh (Head Coach 1984-

Rowdies Assistant Coaches

Keith Peacock (1980-81) Kevin Keelan (1982) Roy McCrohan (1983) Mike Connell (1984)



Rodney Marsh Rowdies Head Coach and General Manager

Even before new local ownership was made official, the Board of Directors had decided who would lead their club back to the glory days of old. They picked the biggest and brightest star of the past and on Tuesday, October 18 they introduced the most popular Rowdie in Tampa Bay's history as the club's head coach. The second week in November they also named him General Manager.

Controversial, charismatic and colorful, Marsh played 15 years of first division English soccer before conquering the New World. He started his career at Fullham at the age of 17 and moved to Queen's Park Rangers five years later. Tagged the "Clown Prince of Soccer" for his entertaining style and rougish manner, Marsh made his name at QPR. His transfer to Manchester City six years later was one of the highest transfer fees ever paid the London club. He played at City for four years during the height of the Manchester City - United derby, acting as the rival draw to United's George Best.

Six months back at Fullham immediately preceded Marsh's move to North America. He joined the Rowdies in 1976 and started grabbing headlines and honors immediately.

In four years with the Tampa Bay franchise he grabbed more honors than any five players combined. He made the NASL All-Stars all four years, was named the team MVP in 1977 and '78 and the Most Popular Rowdie in 1977, '78 and '79. This past spring he was inducted in the Rowdies Hall of Fame with John Boyle and Farrukh Quraishi as charter members. During the "Rodney years" the Rowdies won one indoor title (1976), made two Soccer Bowl appearances (1978 and '79) and won two division titles (1976 and 1979). When Sir Rodney ended his playing career at the end of the 1979 season the club honored him with a testimonial game. It was the first and only testimonial to date that the club has granted. Even today, five years after his retirement, he ranks as the club's number one all-time leading scorer with 146 points (48 goals - 50 assists).

With his playing career behind him Rodney entered the world of coaching. A few months of coaching the New York United and Rodney headed south to Charlotte, North Carolina. In three seasons with the Lightnin' Marsh amass-

ed a 43-37-7 record, winning the American Soccer League championship in the inaugural 1981 season.

In that storybook season the Lightnin' posted a 19-10-3 record. In '82 they reached the semi-finals with a 13-14 record and in 1983 it was a 12-13 record and the semi-finals once again.

Marsh carries with him a clear perspective of what made the Rowdies such a success in the late 70's. In his dual role of coach and general manager, he feels capable of moving the Rowdies in the right direction, on the field and off.

The team personnel changes he has made for 1984 are designed to reflect that perspective. "I wanted winners." say Marsh "......players that think like winners, who feel they can take on anyone and win.....and die trying. It's a state of mind that produces exciting soccer."

Marsh believes in exciting soccer. He produced it as a player and he encourages it as a coach. The 1984 Rowdies appear to be an attack oriented team who play with the break-neck abandon of youth and confidence. They combine the dazzle of the Wegerle brothers with the hard work and hustle of North Americans Perry Van Der Beck and Wes McLeod and the speed of Rookie of the Year Gregg Thompson. Solid at the back, aggressive and daring up front, the '84 Rowdies reflect Rodney Marsh, the rowdiest Rowdie ever.

Marsh NASL Playing Record -

Yrs	GP	Min	Fouls	Shots	G	A	TP
1976	21	1762	37	67	11	9	31
1977	24	2183	46	71	8	11	27
1978	26	2325	40	103	18	16	52
1979	23	2025	46	49	11	14	36
Totals	94	8295	169	290	48	50	146

Pronunciation Guide
Tom Boric — Bore-Itch
Mark Karpun — Karp-en
Refik Kozic — Ra-fik Ko-zitch
Arnie Mausser — Mau-zer
Wes McLeod — Mac-Loud
Roy & Steve Weyerle — Weg-er-le





Tom Boric 0 Goalkeeper 6-0 172 Born Winnipeg 5-11-61 Canadian Citizen NASL Yr: 4 Rowdies: 2


Marsh says: "A competent young 'keeper who has gained pretty good experience in the last few years. He's a good size for his position."

1983 Season: Tommy shared action with Jurgen Stars, playing nine games for Tampa Bay and registering a 2.62 GAA. Had good games against Team America, Golden Bay, Tulsa, and Ft. Lauderdale, yielding only one goal in each game. Was released at the end of the '83 season, but re-signed by Marsh prior to the start of the '84 outdoor season.

Career: Boric joined the NASL as Calgary's second draft choice in the 1981 draft and spent his inaugural season watching from the Calgary bench. Rehabilitation from shoulder surgery prevented Boric from joining the Rowdies after the '81 Calgary dispersal draft, but he joined them prior to the '82 outdoor season. Made his official NASL debut on April 24, 1982 against Toronto, allowing only one regulation goal, but losing 2-1 in overtime. He played a total of five games in '82 and appeared to be on his way, before tearing the medial collateral ligament of his right knee against Ft. Lauderdale. He spent five months in rehabilitation only to sprain it during an indoor match. Two more months of rehabilitation followed before going the distance in '83. Tommy's pre-NASL career included two years at the amateur level in his native Winnipeg before attending Old Dominion University in Virginia, where he was honored with All-Star selection.

Personal: Single, Tommy enjoys sports of all kinds. He favors new wave and rock music, especially The Police.

Yrs	Team	GP	Min	Shots	Saves	GA	GAA
1981	Calg	0	0	0	0	0	0.00
1982	TB	5	355	1	23	4	1.01
1983	TB	9	826	0	40	24	2.62
Totals		14	1181	1	63	38	



Mike Connell 6 Defender 6-0 160 Born Johannesburg 11-1-56 South African Citizen NASL Yr: 9 Rowdies: 9

Marsh says: "He's done a tremendous job working with me since I've been back. He's everything a Rowdie stands for and this year I'm looking to him for even more leadership. He's a good organizer at the back. Comfortable in possession, he doesn't give the ball away easily. Also comes out of the back well. Is especially good at picking out forward players with passes.


1983 Season: Once again Mike played every minute of every game switching back and forth from defense to midfield. The Rowdie captain had two goals and twelve assists, making him the team's fourth leading scorer.

Career: Joined the Rowdies from Johannesburg Rangers at 18 to play for the 1975 NASL championship team. He's the sole remainder of that championship squad. Missed '76 season because of a military obligation in South Africa but returned in '77 and is currently taking steps to obtain U.S. citizenship. Was named to the NASL All-Star first team in '79 and '80 and was voted "Most Popular Rowdie" in '80 and '81. Currently ranked fourth in all-time games played, Connell has played 229 games in eight seasons as compared to 10 for the three ahead of him. Has played every minute of every game five different years (1977, '79, '80, '82 and '83). Hasn't missed a regular season game since 1978.

Personal: Married to Sharon, Nickname: Iron Mike.

Yrs	Team	GP	Min	Shots	Fouls	C/E	G	A	TP
1975	TB	20	1667	11	23	0/0	1	1	3
1977	TB	26	2381	14	49	4/0	0	1	1
1978	TB	27	2458	18	56	2/0	0	0	0
1979	TB	30	2739	7	61	3/0	1	2	4
1980	TB	32	2935	15	57	4/0	0	6	6
1981	TB	32	2865	17	56	1/1	1	4	6
1982	TB	32	2947	24	62	5/0	2	4	8
1983	TB	30	2757	18	77	4/0	2	12	16
Total		229	20749	124	441	23/1	7	30	44

Playoff	S								
1975	TB	3	270	2	8	0/0	0	0	0
1977	TB	1	90	2	4	0/0	0	0	0
1978	TB	6	573	0	7	0/0	0	1	1
1979	TB	7	660	1	14	2/0	0	1	1
1980	TB	4	390	2	10	0/0	0	0	0
1981	TB	4	375	2	8	0/0	0	2	2
Totals	3365.0	25	2385	9	51	2/0	0	4	4





Mark Karpun 18
Forward
6-1 165
Born Vancouver
6-12-63
Canadian Citizen
NASL Yr: 2 Rowdies: 3

Marsh says: "Gets into good scoring positions quite naturally, which is rare for North American forwards who haven't been brought up in the proposed system. With work he could become a very good finisher. Needs to work a bit on composure to become the player he could be."

1983 Season: Made his first NASL start on July 13 vs. Team America and scored the first goal in the Rowdies' 2-1 overtime victory. Started the next seven games, putting away five goals in eight starts. Ended the season as the team's fifth leading scorer with 5 goals - 3 assists in 10 starts.

Career: Mark's pro career started with the Calgary Boomers in 1981 when they drafted him out of McNair High School in Vancouver. The Boomers drafted him in the first round and Mark joined them right after high school graduation in June. Unfortunately his career with the Boomers was short. The team folded at the end of the '81 season, before Mark was able to register any NASL playing time. Received a call from the Rowdies in March of '82, attended their trialist camp and was invited to join Rowdies II. In 12 games for the Rowdies reserve team he scored 16 goals and assisted on six others. At the end of the '82 season Mark and four other young Rowdies went to Sao Paulo F. C. in Brazil for two months of intensive training. He signed his first pro contract prior to the start of the '83 season. National team experience includes selection for Canada's National and Olympic team.

Personal: Single, Mark is rooming with Tatu. He loves to cook and says terriyaki chicken is his specialty. Nickname - Karps.

NASL Playing Record — Regular Season

Yr Team GP Min Shots Fouls C/E G A TP 1983 TB 13 933 34 17 2/0 5 3 13



Refik Kozic 4 Defender 6-1 177 Born Backo Nova Seto 12-25-51 Yugoslavian Citizen NASL Yr: 5 Rowdies: 5

Marsh says: "A very smooth player with passing ability in both feet. Reads the game very well and can get forward to score goals on set pieces."

1983 Season: Started 16 games for the Rowdies, 14 of them at center back. Left the team at the close of the outdoor season for a short stint with the indoor New York Cosmos but rejoined the club prior to '84 outdoor in a trade for Pedro DeBrito and cash.

Career: Began pro career in 1968 at age of 17 when he joined Yugoslavian second division Istra. Played two full seasons before joining first division Partisan in 1972. Played 350 games in an eight year span including appearances in the European Championship Cup ('76 and '78) and the U.E.F.A. and Cup Winners' Cup. He was selected to play on the '74 and '77 Yugoslavian National A teams and has made numerous appearances on the B squad. Joined Tampa Bay in 1980 and played every minute of every game in '80 and '81. Was named the team MVP in his inaugural season.

Personal: Married to Svetlana, Kokie is the proud father of two children Allen, 6, and Mesa, 5. The couple are expecting another addition to the family in June. He likes reading current events and watching MTV. Nickname: Kokie and the Rolls Royce of the Rowdies.

Yrs	Team	GP	Min	Shots		C/E	G	A	TP
1980	TB	32	2935	19	73	5/0	2	2	6
1981	TB	32	2902	30	68	4/0	4	0	8
1982	TB	25	1941	14	39	3/1	0	2	2
1983	TB	16	1299	7	34	3/1	1	1	3
Totals		105	9077	70	214	15/1	7	5	19
Playof	fs								
1980	TB	4	390	2	14	0/0	0	1	1
1981	TB	5	465	6	6	0/0	1	0	2
Totals		9	855	8	20	0/0	1	1	3



Stuart Lee 9 Forward 5-8 150 Born Manchester 2-11-53 English Citizen NASL Yr: 4 Rowdies:1

Marsh says: "A compact forward who operates best off a target man. Very quick, he's an excellent striker of the ball with either foot. Has the ability to take advantage of scoring opportunities in or around the penalty box."

1983 Season: Has spent the last two seasons in the MISL, playing for Kansas City and Los Angeles. Notched 24 goals in 46 games for the 1982-83 Kansas City Comets. Last year he notched an even more impressive 33 goals and 21 assists in 47 games for the Los Angeles Lazers. Put away four game winners for the playoff bound 24-24 Lazers and boasted two hat tricks. He played for Marsh and the Carolina Lightnin' last year in outdoor action, earning team MVP honors.

Career: Started his pro career in 1967 with English second division Bolton Wanderers at the age of 16. At the age of 24 he moved to Wrexham for three years. He played for two more English teams before moving to the new country: Stockport, where he was named team MVP at the age of 27, and Manchester City the next year. In 1980 Lee joined the NASL with the Portland Timbers. He finished his inaugural NASL season as the team's fourth leading scorer with 8 goals - 5 assists. Boasts 15 goals in NASL action.

Personal: Married to Melanie. The couple have two children Alexander, 2½, and Natalie Faye, 16 months. Stuart's hobbies include golf and squash. Nickname - Scout.

Yrs	Team	GP	Min	Shots	Fouls	C/E	G	A	TP
1980	Port	23	1792	66	26	4/0	8	5	21
1981	Port	27	1773	46	38	3/0	6	7	19
1982	Port	23	1190	29	21	2/0	1	2	4
Totals	778	73	4755	141	85	9/0	15	14	44
Playoff 1981	f s Port	1	12	1	0	0/0	1	0	2

Arnie Mausser 1 Goalkeeper 6-1 197 Born Brooklyn, NY 2-28-54 United States Citizen NASL Yr: 9 Rowdies: 2



Marsh says: "A good shot stopper who has an unorthadox, but effective technique. Makes a big target when one-on-one with forwards. He can distribute the ball with his hands as well as any goalkeeper in the league."

1983 Season: One of three Rowdies loaned to Team America for the 1983 outdoor season. He played in 13 games and posted a 1.50 goals against average. He allowed 21 goals and posted two shutouts. Returned to the Rowdies after the '83 season.

Career: Arnie started his pro career with Hartford in 1975. Since then, he has played for seven other clubs including Tampa Bay ('76), Vancouver ('77), Colorado ('78), Ft. Lauderdale ('79-'80), New England ('80), Jacksonville ('81-'82) and Team America ('83). League accomplishments include first place in all-time saves category (1,367), tenth place in shutouts with 32 and second place in minutes played (18,464). He's also a member of the under 2.00 club, with an all-time GAA of 1.74. Has made 25 international appearances for U.S. including five 1978 World Cup qualifying starts against Canada and Mexico.

Personal: Arnie enjoys all water sports including fishing and boating.

NASL Playing Record — Regular Season

Yrs	Team	GP	Min	Saves	C/E	GA	SH	GAA
1975	Hartford	NA	2011	223	NA	50	2	2.24
1976	TB	NA	2162	201	NA	28	6	1.17
1977	Van	26	2386	149	NA	44	8	1.65
1978	Col	28	2580	203	NA	61	3	2.18
1979	Ft. Laud.	29	2637	193	NA	58	3	1.97
1980	Ft. Laud.	8	716	39	NA	8	2	1.01
1980	NE	2	109	6	NA	1	1	0.83
1981	Jax	31	2905	175	NA	39	3	1.21
1982	Jax	19	1710	95	0/0	47	2	2.47
1983	TA	13	1264	88	0/0	21	2	1.50
Total	10/0 28 8	156	18480	1372	0/0	357	32	1.74
Playof	fs							
1976	TB	2	180	17	NA	3	0	1.50
1977	Van	1	90	9	NA	2	0	2.00
1979	Ft. Laud.	2	180	11	NA	3	NA	1.50
1981	Jax	2	187	10	NA	3	0	1.45
Total	E TVE	7	637	47	NA	11	0	1.55



Wes McLeod 8
Midfielder
5-9 149
Born Vancouver
10-14-57
Canadian Citizen
NASL Yr: 8 Rowdies: 8

Marsh says: "It's great to have Wes back 100% fit. He gives the team a dimension we've been sorely lacking — a real left sided threat. Has good technique, is a good crosser of the ball and doesn't give the ball away easily. When he improves his shots to goal ratio he'll be a great asset!"

1983 Season: A frustrating season for Wes. Suffered a groin strain prior to the season that kept him out of action for most of the summer. Early diagnosis and remedy of rest produced no improvement so Wes underwent groin surgery in Germany in January of '84. Wes playing without pain by the start of the '84 season, putting last year's seven game season behind him.

Career: Has played his entire professional career with the Tampa Bay Rowdies, joining them in 1977 from semi-pro Vancouver Italia. Finished high in Rookie of the Year ballotting that year. Boasts extensive international experience with various Canadian national teams, including stints with Canada's Under 16, Under 18, and World Cup teams ('76 and '82). At 17 years of age he played in the U.S. - Canada World Cup qualifying match in Haiti as the youngest Canadian full international.

Personal: Single. Nickname: Wild and Wooly Wes and The Mac. Can always spot him on the field because of the tassles on his socks.

Yrs	Team	GP	Min	Shots	Fouls	C/E	G	A	TP
1977	TB	20	1406	31	32	1/0	1	5	7
1978	TB	27	2176	77	23	1/0	5	5	15
1979	TB	30	2519	59	29	1/0	5	9	19
1980	TB	23	1981	49	25	3/0	6	3	15
1981	TB	25	2185	67	21	2/0	7	2	16
1982	TB	31	2684	76	26	2/0	2	6	10
1983	TB	7	630	12	9	0/0	0	4	4
Totals	SCHOOL	163	13581	371	165	10/0	26	34	86
Playof	fs								
1978	TB	6	467	24	4	0/0	1	1	3
1979	TB	7	690	11	8	1/0	2	0	4
1980	TB	4	390	19	8	1/0	5	0	10
1981	TB	5	437	16	4	1/1	1	1	3



Glenn Myernick 3 5-10 183 Born Trenton, New Jersey 12-29-54 United States Citizen NASL Yr: 8 Rowdies: 2

Marsh says: "Mooch had a great pre-season as stopper/center back. He picks out forward players with passes early — especially outdoors. Maintains possession well and gets us on the attack quickly. A good competitor — a very good locker room player."

1983 Season: One of the more consistent performers for the '83 Rowdies, Mooch played 25 games at right back, missing only a few games because of injury.

Career: Entered the NASL as the number one draft pick in 1977 after receiving the Hermann Trophy as the best collegiate soccer player in 1976. He played for Dallas ('77-'79) and in Portland ('80-'82) as captain. He also served as captain for the U.S. National team on several occasions. Joined the Rowdies through the Portland dispersal draft in the fall of 1982. College career at Hartwick College includes two All-American selections.

Personal: Married to Nancy, Mooch is the father of two — Kelly Nichole, 2, and four month old Travis. An outdoorsman of accomplishment, he also dabbles in wood work.

Yrs	Team	GP	Min	Shots	Fouls	C/E	G	A	TP
1977	Dal	22	1194	7	35	0/0	0	2	2
1978	Dal	27	2183	13	15	0/0	1	3	5
1979	Dal	17	778	7	8	1/0	1	2	4
1980	Port	10	624	5	10	0/0	0	1	1
1981	Port	20	1697	10	30	1/0	0	5	5
1982	Port	31	2756	23	42	1/0	0	5	5
1983	TB	25	2214	7	27	2/0	0	3	3
Totals	application	152	11446	72	167	5/0	2	21	25
Playof	fs								. 30
1977	Dal	2	147	2	2	0/0	0	0	0
1981	Port	3	180	1	2	0/0	0	0	0
Totals		5	327	3	4	0/0	0	0	0



Dave Power 24
Defender/Midfielder
5-8 170
Born Liverpool
3-5-54
United States Citizen
NASL Yr: 1 Rowdies: 1

Marsh says: "He's a hard nosed defender who is a useful utility type player. Very reliable. One of the best locker-room players I've ever run into."

1983 Season: Played his fourth consecutive season for Rodney Marsh in 1983 as captain of the ASL Carolina Lightnin'. Played in 26 games, racking up a total of 10 points (3 goals - 4 assists). Honored with ASL All-Star status for the third time. Joined the Rowdies as a free agent in March, prior to the Rowdies tour of England.

Career: A native of Liverpool who spent his high school years in the land down under, Power started his soccer career with Everton's youth team. He played a year there before moving to Ireland's Waterford F.C. In 1975 Waterford toured the U.S. and played a number of American Soccer League teams. The New York Apollo liked his style enough to seek his services on loan. He played three seasons on loan to the Apollo (1975, '76 and '77) in addition to full seasons in Ireland. At the end of the 1977 season he decided to make America his home and joined the Apollo on a permanent basis. He played there through 1980 with Rodney Marsh as coach. In 1981 he followed Marsh to Charlotte to play for the Carolina Lightnin'. In eight ASL seasons Power played on two championship teams (1978 - New York and 1981 - Carolina) and made the All-Star team three different years (1978, '82 and '83). He served the Apollo as captain in '79 and '80 and was captain for the Lightnin' all three years of the club's existance.

Personal: Married to Joanne, Dave is a naturalized U.S. citizen. An avid reader, he is especially fond of Robert Ludlum and Stephen King. Known for his sharp wit and quick laugh, he's a natural in community relations.

No NASL playing statistics



Neill Roberts 19 Forward 6-2 175 Born Durban, S.A. 3-30-54 South African Citizen NASL Yr: 6 Rowdies: 3

Marsh says: "A first class target player, he's a good header of the ball and has an exceptional work rate. Fights to regain possession if he loses it, which isn't often the case with forwards. Always shows for possession, even when he has to fight for the space."

1983 Season: Played 20 regular season games for the Blizzard, notching 8 goals and 8 assists for second place in team scoring. Scored three goals and assisted on two others during Toronto's march to Soccer Bowl '83. Rejoined the Rowdies just days before the 1983-84 indoor season opener.

Career: Started his pro career at 18 with South African first division Durban Celtic in '73. A six year career in South Africa was interrupted by a one year stint with the reserves of Amsterdam F.C. First exposure to American soccer was with the ASL Sacramento Gold but he only played seven games before joining the NASL Atlanta Chiefs. Scored 14 goals in 19 games for the Chiefs before joining the Rowdies in '80. Notched 12 goals in two seasons with the Rowdies before moving on to Edmonton in '82 and Toronto in '82 and '83. A member of the NASL 100 Point Club, he's ranked 30th in all-time league scoring.

Personal: Married to Norma, "Big Bird is an entertaining mimic who never fails to see the humor in any situation.

Yrs	Team	GP	Min	Shots	Fouls	C/E	G	A	TP
1979	Atl	19	1600	46	29	1/0	14	3	31
1980	TB	28	2347	70	28	2/0	10	7	27
1981	TB	25	1521	40	34	3/0	2	5	9
1982	Edm	13	1026	33	23	3/0	5	3	13
	Tor	15	1341	38	22	1/0	12	5	29
1983	Tor	20	1549	35	34	3/1	8	8	24
Totals		120	9384	262	170	3/1	51	31	110
Playof	ffs								
1982	Tor	3	273	4	4	1/0	0	1	1
1983	Tor	5	NA	NA	NA	NA	3	2	8
Totals	1.0	8	273	4	4	1/0	3	3	9



Peter Roe 15 Defender 5-8 150 Born Manchester, England 9-23-55 Canadian Citizen NASL Yr: 11 Rowdies: 4

Marsh says: "Came out of the indoor season proving himself a very useful addition to the squad. He can play both midfield and defense. He has good characterand a great pub."

1983 Season: Saw limited action in his tenth year of NASL service, playing in nine games — only starting six. Started games two through five at right back before moving to a "twelfth man" role.

Career: One of the NASL's longest serving journeyman, Peter started his pro career at 17 (the youngest player to appear in an NASL game) with the Toronto Metros — Croatia. He played seven seasons with Toronto before joining Vancouver for one season (1980) and signing with the Rowdies in May of '81. International experience includes duty with the Canadian Youth Team in '73 and '74, the Pan American team in '75, Olympic Team in '76 and World Cup team in '76 and '77.

Personal: Always the practical joker, Roe is a fan favorite known for crazy antics and a great sense of humor. Owns a local pub, called Scotland Yard.

Yrs	Team	GP	Min	Shots	Fouls	C/E	G	A	TP
1973	Tor	6	303	N/A	N/A	2	2	0	4
1974	Tor	5	250	N/A	N/A	1	1	0	2
1975	Tor	17	1350	N/A	N/A	N/A	3	3	9
1977	Tor	25	1797	N/A	N/A	N/A	4	2	10
1978	Tor	29	2639	43	72	3/0	0	2	2
1979	Tor	28	2570	22	66	7/1	3	3	9
1980	Van	10	813	7	24	1/0	1	1	3
1981	TB	20	1764	27	29	1/1	0	5	5
1982	TB	17	1247	13	17	3/0	0	1	1
1983	TB	9	557	1	17	2/0	0	1	1
Totals	3 1	166	13290	113	225	17/2	14	18	46
Playof	fs								
1979	Tor	2	180	5	0	0/0	0	1	1
1980	Van	0	0	0	0	0/0	0	0	0
1981	ТВ	5	465	4	9	1/0	1	1	3
Totals	10	7	645	9	9	1/0	1	2	4



Tatu 10 Forward 5-7 158 Born Mairinque 2-1-62 Brazilian Citizen NASL Yr: 3 Rowdies: 3

Marsh says: "A tremendous player for our franchise. He's a very good goalscorer and has good finishing technique. If we can get the ball to him in the right position he'll score a lot of goals for us — both indoor and out."

1983 Season: Finished the season as the Rowdies' leading goalscorer (12) and second leading point man (27). A frustrating season for a 21 year-old who carried the burden of scoring for the entire front line.

Career: Started his career with the Sao Paulo youth ranks, moving to amateur status in '78 and pro in June of '81. Has played with Sao Paulo in five different titles. The Rowdies first spotted him in Giants Stadium where he scored the equalizer against the Cosmos in the summer of '81, only weeks after turning pro. He made his Rowdies debut as a member of the 1981-82 indoor team, scoring 21 goals in 14 games and grabbing MVP honors. He returned to the Rowdies in May and played on loan through the '82 season, ranking third in team scoring with 16 points. Was voted "Most Popular Rowdie" in '81 and joined the Rowdies on a permanent basis that fall. Continues to be an indoor phenom, scoring 49 goals in the recent indoor campaign.

Personal: Single. Full name is Antonio Carlos Pecorari. Tatu inherited his nickname from his father who was a railroad construction worker. It means earth burrowing armadillo in Portugese.

Yrs	Team	GP	Min	Shots	Fouls	C/E	G	A	TP
1982				47					
1983				105		2/0			
Totals	Monte	43	3520	152	35	5/0	19	5	43



Gregg Thompson 2
Defender
5-9 165
Born San Jose,
California 8-4-60
United States Citizen
NASL Yr: 2 Rowdies: 2

Marsh says: "One of the quickest defenders I've ever seen. Low center of gravity makes him strong in possession. A consistently high performer. If he can improve the quality of his final pass or cross he could become one of the best defenders in the history of the NASL. Almost unlimited potential!"

1983 Season: The league's number one draft choice with all the honors in 1983, winning NASL Rookie of the Year, Honorable Mention All-Star status and double team honors. The only player other than Rodney Marsh to be named both the Most Valuable and Most Popular Rowdie. Played every minute of every game in defense.

Career: Gregg spent his youth in California playing spring soccer and fall football. At age 15, when his family moved to Minnesota, he was forced to drop soccer because Stillwater High School didn't have a soccer program. He continued with club soccer and high school football, breaking over 40 records as a tailback. Was honored as the Minnesota High School Athlete of the Year in '78 and granted a number of football scholarships. Instead, he chose to attend a soccer school. Honors at Indiana University included All-American status, selection to the '82 Senior Bowl and two consecutive appearances at the Sports Festival. Notched a total of 16 points from his fullback spot in '82 but scored his most important goals in the NCAA championship. The Hoosiers beat Duke 2-1 in the longest game in NCAA History (eight overtimes) and Gregg scored both goals. Also played as a member of the Junior Olympic Team and is destined to see more action for the National Team.

Personal: Married to Nelle.

NASL Playing Record — Regular Season

Yrs Team GP Min Shots Fouls C/E G A TP 1983 TB 30 2757 14 60 0/0 0 1 1

Tony Towers 11
Midfielder
5-10 154
Born Manchester
4-13-52
English Citizen
NASL Yr: 4 Rowdies: 1



Marsh says: "He's the midfield general we've been looking for. Very adept at the long pass, allowing him to dictate play by changing direction to either right or left. Reads the game very well and isn't afraid to take a chance. He's the kind of player who can turn games for you. Good leader like Mike Connell."

1983 Season: A member of the 1983 Montreal Manic that eliminated New York from the playoffs last year. Tony played 26 games of Montreal's 1983 season and all five of the playoff drive, scoring a critical goal in the first victory in New York.

Career: Started his career at 15 with Manchester City, making his pro debut in 1968 at the age of 16. While at City Tony participated in a UEFA Cup final, and FA Cup final, won a league Cup medal and Charity Shield and placed runners-up in the league championship. At the age of 21 Towers moved to Sunderland of the second division. They weren't in the second for long though. With the guidance of captain Towers the team moved back to the first the next year. In three years with Sunderland, Tony saw action in the FA semi-finals and with the England national team. In '76-'77 Towers made the move to Birmingham City where he served as captain for three years. A participant in the 1976 Bicentennial, Towers was eager to join the NASL in '81 with Montreal. Has played for playoff bound teams all three years in the league.

Personal: Married to Carol, Tony is dad to Nicola, 10, Mark, 8, and Kimberly, 17 months.

Yrs	Team	GP	Min	Shots	Fouls	C/E	G	A	TP
1981	Mont	31	2635	35	74	4/1	5	9	19
1982	Mont	24	2025	29	48	4/0	1	5	7
1983	Mont	26	2175	10	37	5/0	3	12	18
Totals		81	6835	74	159	13/1	9	26	44
Playof	fs								
1981	Mont	6	517	6	11	2/1	0	4	4
1982	Mont	3	256	4	8	1/0	0	0	0
1983	Mont	5	480	NA	NA	NA	1	2	4
Totals	1	14	1253	10	19	3/1	1	6	8



Perry Van Der Beck 12 Midfielder 6-0 152 Born St. Louis 11-5-59 United States Citizen NASL Yr: 6 Rowdies: 5

Marsh says: "He's got a good heart and lungsis a good runner and a strong tackler. He makes good runs from deep to get into attacking positions and can get forward to score the important goals."

1983 Season: Played his first full season after a two year hiatus because of injury with Team America. One of three Rowdies to play on the Washington D.C. based team of Americans. Served as co-captain, playing 28 games of the 30 game schedule. Returned to the Rowdies right after the finish of the '83 season.

Career: The first high school player ever drafted by an NASL team, Perry was selected by the Rowdies in 1978. He worked his way into a starting role in 1980, playing every game of the 32 game season. Fractured his foot that fall playing for the U.S. National Team in a World Cup qualifying match against Canada and sat out most of the '81 season in rehabilitation. Came back with six games in '81 but refractured it in July and had to sit out most of the '82 season to completely rehabilitate. Second only to Rowdie teammate Arnie Mausser in terms of international appearances for America, Van Der Beck has been decorated nine times for international appearances. Also played for the Youth, Olympic B and Olympic team that qualified for Moscow in '80.

Personal: Single. Interested in real estate.

Yrs	Team	GP	Min	Shots	Fouls	C/E	G	A	TP
1978	TB	2	24	1	0	0/0	0	0	0
1979	TB	16	285	8	25	0/0	0	3	3
1980	TB	32	2879	30	54	1/0	2	6	10
1981	TB	6	320	5	13	0/0	2	1	5
1982	TB	9	716	7	15	1/0	1	0	2
1983	TB	28	2437	47	59	2/0	1	3	5
Totals	0.51	93	6661	98	166	4/0	6	13	25
Playof	fs								
1978	TB	1	3	0	0	0/0	0	0	0
1979	TB	3	110	1	1	0/0	0	1	1
1980	TB	4	390	0	9	1/0	1	3	5
Totals		8	503	1	10	1/0	1	4	6

Roy Wegerle 17 Forward 5-11 170 Born Pretoria, S.A. 3-19-64 South African Citizen NASL Yr: 1 Rowdies: 1



Marsh says: "Together with Mooch, has had the best pre-season of anyone on the team. And has shown by scoring goals against the likes of Leeds United, that he is ready to compete in the NASL in his very first year. When he acquires the knowledge of when to hold and when to pass, he'll be a devastating finisher."

1983 Season: Drafted by the Rowdies as the number one pick in the NASL after filing for hardship petition in early December. Led the University of South Florida in scoring for the second consecutive year with 21 goals and 16 assists in 17 games. 1983 honors included All-South and All-American selection, Sun Belt Conference select team and MVP and Florida Player of the Year (all for the second consecutive year). He and Charlie Bradley were also honored as co-winners of the USF Collegiate of the Year. 1984 pre-season exhibition performance could be considered stellar — 9 goals in 8 games.

Career: The Wegerle family includes three NASL Pros—oldest brother Steve, who started with the Rowdies in 1977; Geoff, who started his NASL career in '78 with Oakland and now Roy. Grew up playing soccer with kids two and three years older.....always holding his own. Dreamed of playing in the NASL with his brothers but knew that cracking the NASL as a foreign youngster wouldn't be easy so he opted for a career at the University of South Florida in Tampa. By the time he arrived in Tampa, older brother Steve had been transferred to the New York Cosmos and then Ft. Lauderdale. Continued with his plans regardless of the absence of sibling support, leading the team in scoring with 19 goals - 13 assists in 19 games. "Soccer America" named him the Top Freshman in the nation.

Personal: Single. Roy's favorite team has always been England's Manchester United and he was thrilled to watch them play Juventus in the semi-final of the European Cup on the Rowdies tour of England. Favorite musicians are George Benson and Al Jurreau.

No NASL Playing Statistics



Steve Wegerle 7
Forward
5-9 152
Born Pretoria
5-15-53
South African Citizen
NASL Yr: 8 Rowdies: 6

Marsh says: "It's good to have Steve back playing in his old form. Very quick. He still has the pace he had a couple of years ago and he's looking forward to a great season. On his day, he's a great winger."

1983 Season: Probably his most disappointing season as a pro. Played in 19 games (only 938 minutes) for the Ft. Lauderdale Strikers and registered a meager four assists. Rejoined the Rowdies last fall, after a year and a half with the Cosmos and a year with Ft. Lauderdale.

Career: Started his NASL career in 1977 when he joined the Rowdies from the South African Arcadia Shepherds. In four and a half years with the Rowdies, Steve notched 26 goals and 61 assists for 113 points, a tally that puts him third in the Rowdies' all-time scoring books. Honored with NASL All-Star status every full season he played in Tampa Bay. Still holds every assist record in the Rowdies' books, including half (3), games (3), season (21) and career (61). A member of the league's 100 point club, he ranks 31st. He is the league's sixth all-time assist man with a total of 74

Personal: Married to Sheryll, Steve is the proud papa of Tamyne, 5½, and Bryce, 1. Nickname — Cowboy

Yrs 1977 1978 1979 1980 1981 1981 1982 1983 F	Team TB TB TB TB TB NY NY St. Laud	GP 25 26 29 29 10 8 25	Min 2197 2120 2502 2665 624 545 1655 938	5hots 65 68 61 76 18 10 16	Fouls 17 11 27 23 7 4 10 8	C/E 1/0 1/0 1/0 1/0 1/0 NA NA 0/0	G 5 7 3 9 2 0 3 0	A 11 12 21 15 2 4 5 4	TP 21 26 27 33 6 4 11 4
Totals				314	103	5/0	29	70	128
Playof	fe								
1977	ТВ	1	90	4	8	0/0	0	0	0
1978	TB	6	522	12	4	0/0	2	1	5
1979	TB	7	660	12	13	1/0	3	2	8
1980	TB	3	300	12	6	0/0	1	4	6
1982	NY	5	379	5	4	NA	0	1	1
Total		22	1951	45	35	1/0	6	8	20

(\$1-1) head \$1.10(2)	AAAA EE Dhread
stanta programma planeta (100 c	a galactic en
Construct Charles Show the	
	STATES OF STATES AND ASSESSMENT OF STATES AND
The area of observed	
7 July Van Der Veter 17 178060	5:54 [35:4] 29 orang 408
Lasterman in the Tarter	
	(271 - 170-2) - skifssshik 7 73 (60 - 2 80 - 17 (17 - 17)
CONSUMPLE OF THE STATE OF THE S	SATISTICS S ABSOLUTE DEF
Chick Assessment Assess -	ALL ANDA CAMBURANT BE
	D21 4 60 0/8 6 1
S CAN SESSION A TANK	R-1 - Litt-0 yall dilibed (i) litt
1 Inner Sharmoth Vistorian	Excellent yes males in
Negar (Berno)	RECEIVED STREET
TOOL new highs deplete Bills out	A Chicago 1401 8
sea Ekhand pro Eccaps 905	F 113.5 ShaY well 3
- GP DeliceNil	BHCTOS BANDO GOALS PICA SO CA
	E Chicago III Chicago
Tale II nugua	
Marhed) Regned (neav	
TORREST AND THE PROPERTY OF THE PARTY OF THE	
Anna March 1984 (1984) Anna Anna Anna Anna Anna Anna Anna Ann	#1 FIRE T 1917 would for the
POSSESS SERVICE SERVICE ACT	a (195.) web.it
Hojest	
The state of the s	Principal Charles Principal States of A Section of the Section of

Rowdies 1983 Regular Season Game By Game Results

Record (7-23) Home (6-9) Away (1-14)

Date	Opponent	Score	Attn.	Scorers
4/22	Tulsa	4-3(W)	10,925	Nogly (penalty kick); Rojas (Connell/Tatu); Connell (Rojas); Tatu (Rojas/Gerber)
4/24	@ Montreal	1-3(L)	6,460	Tatu (Rojas)
4/30 5/7	@ Tulsa Montreal	0-1(L) 3-2(OTW)	18,953 20,012	Gerber (Nogly); Rojas; Fernando (Connell)
5/11 5/14 5/20	@ Toronto Vancouver Toronto	1-3(L) 1-2(L) 0-3(L)	5,214 23,411 8,506	Tatu (Rojas/Thompson) Rojas (Gerber)
6/1	Team America		7,131	Fernando (Rojas/Con- nell); Rojas (Connell/ Tatu); Tatu (Bonvallet/
6/4	@ Ft. Lauderdale	3-4(L)	11,047	Fernando) Tatu (Gerber/Rojas); Fernando (Boric); Nogly (Roe)
6/9 6/11	@ Team America Seattle	0-1(L) 3-4(OTL)	8,268 8,320	Baralic (Gerber/Nogly); Tatu (Rojas/Gerber); Tatu (Bonvallet/Kozic)
6/15	San Diego	4-0(W)	7,153	Nogly (penalty kick); Tatu (Baralic); Kozic (Myernick/Rojas); Tatu (Rojas)
6/18	@ Golden Bay	0-1(L)	12,147	Corbor (Mal and (Connell)
6/26	@ Vancouver @ Seattle	1-4(L) 0-6(L)	28,799 7,462	Gerber (McLeod/Connell)
7/4 7/9	Golden Bay Ft. Lauderdale	1-2(OTL)	28,509 8,319	Nogly (Connell) Baralic (Gerber); Baralic (Connell/Perez)
7/13	Team America	2-1(OTW)	6,571	Karpun (Myernick/ Allardyce); Rojas (Baralic)
7/16	@ Chicago	1-4(L)	8,763	Karpun (Rojas/Lund)
7/20 7/23	@ Golden Bay New York	1-2(OTL) 4-5(L)	10,489 13,709	Rojas (Gerber/Connell) Rojas; Tatu (Lund/Kar- pun); Allardyce (Rojas); Karpun (Myernick/ Rojas)
7/30	San Diego	0-2(L)	7,145	
8/5	Chicago	4-3(W)	5,559	Van Der Veen (Gerber); Rojas (Connell/Karpun); Karpun (Rojas); Gerber (Connell/ Rojas)
8/7	@ Team America	4-1(W)	6,526	Gerber (Karpun/Van Der Veen) Connell (Gerber); Van Der Veen (Rojas/ Lund); Tatu (Connell/
8/12	@ San Diego	1-9(L)	5,844	Lund) Karpun (Connell/Van Der Veen)
8/17 8/24	@ Tulsa Ft. Lauderdale	1-4(L)	9,572 5,780	Van Der Veen (Tatu) Tatu (Baralic)
8/28	@ New York	1-3(L)	19,868	Lacevic (Van Der Veen/ Baralic)
8/31 9/3	@ Ft. Lauderdale Tulsa	0-5(L) 1-3(L)	7,024 6,525	McLeod (Van Der Veen/ Rojas)
	M			

Attendance

Home Attendance: 167,595 total in 15 games/11,173 average Away Attendance: 166,616 total in 15 games/11,108 average Overall Attendance: 334,211 total in 30 games/11,140 average

Home Games Bold

1983 Rowdies Individual Statistics

No.	Player	GP	GS	MIN	SHOTS	FOULS	C/E	G	Α	TP
11	Manny Rojas	29	28	2476:39	61	33	2/0	8	16	32
10	Tatu	29	26	2364:01	105	16	2/0	12	3	27
7	Franz Gerber	21	16	1615:20	34	15	1/0	4	9	17
6	Mike Connell	30	30	2757:21	18	77	4/0	2	12	16
18	Mark Karpun	13	10	932:32	34	17	2/0	5	3	13
5	Peter Nogly	24	21	2026:42	40	47	4/0	4	2	10
22	Peter Baralic	14	12	1057:37		19	0/0	3	4	10
17	Jan Van Der Veen	17	17	1469:24	38	26	4/0	3	4	10
9	Luis Fernando	9	5	361:03	11	1	1/0	3	1	7
14	Flemming Lund	17	16	1461:59		22	0/0	0	4	4
8	Wes McLeod	7	7	630:00	12	9	0/0	1	1	3
32	Sam Allardyce	11	9	781:37	5	26	2/0	1	1	3
4	Refik Kozic	16	14	1299:43	7	34	3/1	1	1	3
3	Glenn Myernick	25	25	2213:30	7	27	2/0	0	3	3
16	Michel Lacevic	4	1	166:47		3	0/0	1	0	2
20	Eduardo Bonvallet	11	6	520:45	Carlotte Control	12	1/0	0	2	2
15	Peter Roe	9	6	557:26		17	2/0	0	1	1
19	Hugo Perez*	11	7	687:28		12	1/0	0	1	1
13	Tom Boric	9	9	825:37	0	0	0/0	0	1	1
2	Gregg Thompson		30	2757:21	14	60	0/0	0	1	1
23	Jim Easton	6	1	169:21		0	0/0	0	0	0
25	Mark Longwell	5	5	390:11		8	1/0	0	0	0
14	J.C. Molina*	12	9	881:57		13	2/0	0	0	0
1	Jurgen Stars	20	20	1841:44	0	1	0/0	0	0	0
	TOTALS	30	30	2757:21		495	34/1	48	-	166
	Opponent	30	30	2757:21	580	565	37/3	87	116	290

^{*}Did not finish season with club

GOALKEEPER STATISTICS

						age (YA)	PK/		
	GP	GS	MIN	SHOTS	SAVES	GOALS	PKA	SO	GAA
1 Jurgen Stars	20	20	1841:44	407	124	58	0/1	1	2.83
13 Tom Boric	9	9	825:37	153	40	24	2/2	0	2.62
00 Skip Gilbert	1	1	90:00	20	7	5	1/1	0	5.00
TOTALS	30	30	2757:21	580	171	87	3/4	1	3.48
Opponent	30	30	2757:21	483	148	48	1/3	7	1.57

TEAM STATISTICS

	Sc	coring	by	Perio	ds		CORNER	
	1	2	OT	SO	T	OWN GOALS	KICKS	OFFSIDES
ROWDIES	24	22	2	0	48	1	190	182
Opponent	38	46	3	0	87	0	182	94

Current Players Bold

Legend: GP — Games Played; GS — Games Started; MIN — Minutes Played; C/E — Cautions and Ejections; G — Goals; A — Assists; TP — Totals Played; PK/PKA — Penalty Kicks and Attempts; SO — Shutout; GAA — Goals Against Average.

	Same 5	#	#2	#3	##	\$#	9#	4	8#	6#	#10
	2001.5 C/2 0 8	Stars	Thompson	Myernick	Kozic	Nogly	Connell	Gerber	McLeod	Fernando	Tatu
4/22 TULS	SA	G	LB	RB	СВ	*SW	*CMF	ST	LMF		*ST
4/24 @ M	IONTREAL	G	LB		СВ	SW	CMF		CMF	ST	*ST
4/30 @ TI	ULSA	G	LB		СВ	SW	CMF	ST	CMF	S80/14	ST
5/7 MON	ITREAL	G	LB		СВ	SW	CMF	*ST		*S ⁷⁷ /20	ST
5/11 @ To	ORONTO	G	LB		СВ	SW	CMF	ST		8	*ST
5/14 VAN	COUVER	G	LB	RB	СВ	SW	CMF	ST		S ⁸³ / ₇	ST
5/20 TOR	ONTO	G	LB	RB		SW	СВ	ST		S ⁶⁰ /10	ST
6/1 TEA	M AMERICA		LB	RB	СВ	SW	CMF			*ST	*ST
6/4 @ F	T. LAUDERDALE	-463	LB	RB	СВ	*SW	CMF	S ⁵⁸ / ₂₀		*ST	*ST
6/9 @ TI	EAM AMERICA	1	LB	RB	СВ	SW	CMF	S ⁴⁵ /9		ST	ST
6/11 SEA	TTLE		LB	RB	СВ	SW	CMF	ST			**ST
6/15 SAN	DIEGO	G	LB	RB	*CB	*CMF	СВ	S ⁶ / ₉		ST	**ST
6/18 @ G	OLDEN BAY	G	LB	RB	СВ	LMF	СВ	tela	CMF	100	ST
6/26 @ V	ANCOUVER	G	LB		СВ	CMF	СВ	*ST	CMF		ST
7/1 @ S	EATTLE	G	LB	RB	S ⁷⁰ / ₃₂	CMF	СВ		LMF		ST
7/4 GOL	DEN BAY	1	LB	RB	S89/22	*CMF	СВ	ST			ST
7/9 FT. I	LAUDERDALE	G	LB	RB			СВ	ST			ST
7/13 TEAI	M AMERICA	G	LB	RB		S ⁴⁵ / ₃₂	СВ				ST
7/16 @ C	HICAGO	G	LB	RB	СВ		СВ	S ⁷⁷ /10		1000	ST
7/20 @ G	OLDEN BAY	G	LB	RB			СВ	ST			
7/23 NEW	/ YORK	G	LB	RB		1000	СВ			4	*ST
7/30 SAN	DIEGO	G	LB	RB		S ⁷⁶ / ₃₂	СВ	S ⁷⁶ /22			ST
8/5 CHIC	CAGO	(СВ	RB		SW	CMF	*ST			S80/18
8/7 @ T	EAM AMERICA	G	LB	RB		SW	*CMF	*ST			*S**/
8/12 @ S	AN DIEGO	G	LB	RB		SW	CMF	ST			S ⁵⁹ /14
8/17 @ T	ULSA		LB	RB		SW	CMF	ST			ST
8/24 FT. I	LAUDERDALE		LB	RB			СВ				*ST
8/28 @ N	EW YORK	G	RB	СВ		SW	LB	1			ST
8/31 @ F	T. LAUDERDALE		LB	RB		S ⁴⁵ / ₂₅	СВ			AO E	ST
9/3 TUL	SA		RB	СВ			СВ	ST	*CMF		ST

HOME GAMES LEGEND G-GOALKEEPER; RB-RIGHT BACK;

CURRENT PLAYERS LMF—LEFT MIDFIELD; CMF—CENTER MIDFIELD;

S #/#—SUBSTITUTION TIME/PLAYER REPLACED

#11	#13	#14	#14	#15	#16	#17	#18	#19	#20	#22	#23	#25	#32	00#
Rojas	Boric	Molina	Lund	Roe	Lacevic	Van Der Veen	Karpun	Perez	Bonvallent	Baralic	Easton	Longwell	Allardyce	Gilbert
*CMF		RMF	8.18	S42/10						ý	13		8,00	
LMF		RMF		RB				S ⁷¹ /9	S ⁸² / ₁₅					
LMF		RMF	-45	RB									Aveou	EV.
*LMF		RMF		RB				CMF	S ⁷⁹ /10				Skr	
LMF		RMF		RB				CMF	S ⁸⁰ / ₅		04			
*CMF	N.	RMF		S ⁶⁴ / ₃	69100	Bop		LMF	ALC: N		06,611	1500		
LMF		RMF	a Bloom			CMF		CMF	S ⁵⁹ /14					
*LMF	G	S8/17	Side.		caniely	TMG		527	CMF				NO IN	AN
LMF	G	RMF		S ⁵⁸ /14	Si fixo	7. 20.03 19. les			CMF	78		FLIOR	rain.	
LMF	G	RMF					S ⁶⁵ /14		CMF		1501	eroor	sorie-	113
LMF	G	S ⁴⁵ / ₂₂			auce			S ⁹⁹ /10	RMF	*CMF			2 53	
LMF		S ⁶⁸ / ₂₀							CMF	RMF				
CMF			1183		S ⁴⁵ /22			ST		RMF		11111		
LMF		OK!	RMF	RB	den i	GUI I		S74/15	S ⁷⁸ / ₇	, AND T	makh		MAIN SERVICE	
S ⁴⁵ / ₂₀			RMF					ST	CMF				СВ	
	G		RMF			CMF		S82/17		LMF		F 49.	СВ	
LMF			S ⁶⁰ /11	S ⁷⁶ /19		CMF		CMF		**RMF			СВ	
*CMF			RMF		77	CMF	*ST			LMF	S84/18		СВ	
LMF			RMF		O N	CMF	*ST			CMF	S ⁷² /22			
*LMF			RMF			CMF	ST			CMF	Mig		СВ	
*LMF			RMF			CMF	*ST			CMF	S84/3		*CB	
LMF			RMF			CMF	ST			CMF			СВ	
*LMF	G		RMF			*CMF	*ST	TO IN	1			LB	S ⁷⁵ / ₂₅	198
LMF			RMF			*CMF	ST					СВ		
LMF			RMF			CMF	*ST				S ⁷⁰ /11	СВ		
LMF	G		RMF			*CMF	S80/7	4 10	1	S ⁶³ /14			СВ	
LMF	G		RMF		S ⁷⁷ /14	CMF	ST			S ⁴⁵ /11	CMF		СВ	
ST			RMF		*S ⁷¹ /11	LMF	ST			CMF			S ⁷⁵ /18	
ST			RMF		CMF	CMF				LMF	S ⁶⁷ /11	СВ		G
LMF	G		RMF			CMF	S75/7					LB		

LB-LEFT BACK; CB-CENTER BACK; SW-SWEEPER;

RMF-RIGHT MIDFIELD; ST-STRIKER; *-GOAL

1983 NASL League Standings

Eastern Division	GP [†]	W	SW	L	SL	GF	GA	BP	TP
New York	30	22	(1)	8	(1)	87	49	64	194
Chicago	30	15	(0)	15	(1)	66	73	57	147
Toronto	30	16	(3)	14	(2)	51	48	45	135
Montreal	30	12	(0)	18	(2)	58	71	52	124
Southern Division	3 1								
Tulsa	30	17	(2)	13	(1)	56	49	47	145
Ft. Lauderdale	30	14	(1)	16	(2)	60	63	54	136
Tampa Bay	30	7	(0)	23	(0)	48	87	41	83
Team America	30	10	(3)	20	(3)	33	54	25	79
Western Division									
Vancouver	30	24	(4)	6	(1)	63	34	51	187
Golden Bay	30	20	(3)	10	(1)	71	54	55	169
Seattle	30	12	(2)	18	(4)	62	61	51	119
San Diego	30	11	(1)	19	(2)	53	65	42	106

Total Points—Win—6 Points, Shootout Win—4 Points, Loss—0 Points Bonus Points: one point is awarded for each goal scored in regulation time, up to a maximum of 3 per team per game.

GP—Games Played GF—Goals For W—Won GA—Goals Against SW—Shootouts Won BP—Bonus Points L—Lost TP—Total Points SL—Shootouts Lost

1983 Playoff Results

First Round	Attendance
September 6 at New York—Montreal 4, New York 2	(17,202
September 1 at Montreal - Montreal 1, New York 0 (SO)	(20,726
September 6 at Tulsa – Tulsa 3, Fort Lauderdale 2	(7,826
September 10 at Fort Lauderdale-Tulsa 4, Fort Lauderda	ale 2 (8,873
September 7 at Golden Bay - Golden Bay 6, Chicago 1	(16,572
September 12 at Chicago - Chicago 1, Golden Bay 0	(5,852
September 14 at Golden Bay - Golden Bay 5, Chicago 2	(17,361
September 8 at Vancouver - Vancouver 1, Toronto 0	(22,013
September 12 at Toronto - Toronto 4, Vancouver 3	(7,958
September 15 at Vancouver—Toronto 1, Vancouver 0	(24,545

Seminfinals

Ociminato	
September 17 at Golden Bay - Toronto 1, Golden Bay 0 (SO)	(19,027)
September 22 at Toronto - Toronto 2, Golden Bay 0	(15,556)
September 18 at Tulsa – Tulsa 2, Montreal 1 (SO)	(10,625)
September 26 at Montreal – Montreal 1, Tulsa 0	(16, 185)
September 28 at Tulsa—Tulsa 3, Montreal 0	(18,090)

Soccer Bowl-83

October 1 at B.C. Place Stadium, Vancouver, B.C., Canada	
Tulsa 2, Toronto 0	(60,051)
	(sell-out)

1983 NASL Scoring

Player, Team	GP	Min	SHS	F	C/E	PK/PKA	SO/SOA	G	Α	TP
Cabanas, N.Y.	28	2481	125	64	6/0	1/1	0/0	25	16	66
Granitza, Chi.	29	2642	115	41	3/0	3/5	0/1	15	18	48
Zungul, G.B.	22	1739	84	24	1/0	1/4	0/0	16	15	47
Alonso, Chi.	27	2319	85	47	1/0	0/0	0/0	16	15	47
Deyna, S.D.	17	1647	84	4	1/0	2/2	1/2	15	16	46
Byrne, Tor.	29	2645	95	75	8/0	1/3	0/2	13	18	44
Bogicevic, N.Y.	30	2734	42	38	2/0	0/0	1/2	7	29	43
Cross, Van.	26	2301	112	88	1/0	0/0	0/0	19	4	42
Ingram, G.B.	25	2264	71	32	0/0	1/1	1/3	15	11	41
Moyers, N.Y.	30	2606	82	47	0/0	0/1	1/2	15	11	41
Romero, N.Y.	25	2242	92	24	1/0	1/1	1/1	10	21	41

1983 NASL Leading Goalkeepers*

GP	Min.	SV	GA	SH	GAA
28	2594	159	25	11	0.86
25	2353	88	33	5	1.26
30	2783	136	48	5	1.55
25	2192	129	38	7	1.56
29	2705	170	50	4	1.66
17	1560	106	30	3	1.73
15	1371	78	27	4	1.77
29	2728	160	55	5	1.81
24	2327	147	49	5	1.90
30	2760	184	61	3	1.99
20	1814	120	48	2	2.43
15	1378	73	41	1	2.68
	28 25 30 25 29 17 15 29 24 30 20	28 2594 25 2353 30 2783 25 2192 29 2705 17 1560 15 1371 29 2728 24 2327 30 2760 20 1814	28 2594 159 25 2353 88 30 2783 136 25 2192 129 29 2705 170 17 1560 106 15 1371 78 29 2728 160 24 2327 147 30 2760 184 20 1814 120	28 2594 159 25 25 2353 88 33 30 2783 136 48 25 2192 129 38 29 2705 170 50 17 1560 106 30 15 1371 78 27 29 2728 160 55 24 2327 147 49 30 2760 184 61 20 1814 120 48	28 2594 159 25 11 25 2353 88 33 5 30 2783 136 48 5 25 2192 129 38 7 29 2705 170 50 4 17 1560 106 30 3 15 1371 78 27 4 29 2728 160 55 5 24 2327 147 49 5 30 2760 184 61 3 20 1814 120 48 2

^{*}Goalkeepers need 1,350 Minutes to qualify



1983-84 Rowdies Indoor Game by Game Results

Date	Opponent	Score	Attendance	Scoring
11/18	@Chicago	2-3 L	10,278	DeBrito, Tatu Tatu 3, Roberts
11/19	@Tulsa	4-7 L	4,829	Tatu 3, Roberts
11/26	Tulsa	6-7 L	5,802	Tatu 2, Van Der Beck 2, DeBrito, Rojas
11/29	Vancouver	4-6 L	1,467	Van Der Beck 2, King, Roe
12-7	San Diego	3-7 L	1,487	Lund, Tatu, Van Der Beck
12/10	Chicago	4-5 L	2,015	Mathieu, Tatu, Van Der Beck, Rojas
12/14	New York	6-3 W	1,906	Karpun 2, Roe, DeBrito Connell, Rojas
12/16	@New York	7-12L	3,145	Thompson 2, Van Der Beck 2, Karpun, Wegerle Roe
12/18	San Diego	8-2 W	1,873	Karpun 2, Tatu 2, Roe, Rojas, Van Der Beck, Wegerle
12/21	@Vancouver	5-4 W	5,694	Roe 2, DeBrito, Mathieu, Tatu
12/23	@Golden Bay	7-9 L	2,920	Tatu 2, Connell, Lund, Roberts, Thompson, Roja
12/28	Vancouver	5-11L	3,597	Tatu 2, DeBrito, Rojas, Van Der Beck
12/30	Golden Bay	9-6 W	2,828	Rojas 2, Tatu 2, Van De Beck 2, Connell, Thompson, Roe
1/6	@Golden Bay	5-6 L	4,047	Tatu 2, Roberts 2, Roe
1/7	@San Diego	2-10L	12,948	Tatu 2
1/13	New York	12-6 W	3,238	Tatu 4, Thompson 2, Re
1/13	New Tork	12-0 11	0,200	jas 2, Roberts 2, Con- nell, Mathieu
1/20	Tulsa	6-7 L	2,891	Roberts 2, Roe 2, Rojas Karpun
1/25	@New York	10-8 W	3,260	Tatu 3, Thompson 2, Roe 2, Van Der Beck 2, Karpun
1/27	Golden Bay	7-8 L	2,775	Roe 2, Tatu, Rojas, Var Der Beck, Karpun, Roberts
1/28	@Chicago	5-14L	13,138	Tatu 2, Roe, Roberts, Karpun
2/3	@Tulsa	9-5 W	3,816	Tatu 4, Roe 3, Karpun 2
2/15	New York	2-10L	4,145	Van Der Beck 2
2/18	@Chicago	2-4 L	13,300	Tatu 2
2/22	@Vancouver	8-7 W	1,950	Roe 3. Tatu 2. Connell,
2/23	@San Diego	7-5 L	9,284	Mathieu, Myernick DeBrito 2, Connell, Thompson, Wegerle
2/29	San Diego	5-4 L	2,324	Roberts 2, Connell, Tat
3/4	@Golden Bay	11-3 L	2,902	Wegerle, Van Der Beck, Roberts
3/7	Vancouver	9-11L	1,597	Tatu 3, Connell 2, Myenick, Wegerle, Rojas
3/10	Chicago	4-6 L	2,503	R. Wegerle, Mathieu, Tatu, Roberts
3/11	@Tulsa	6-4 W	3,941	Tatu 2, R. Wegerle, Myenick, Roe, Connell
3/18	Tulsa	4-3 L	2,628 5,885	Tatu 3 DeBrito 2, R. Wegerle,

All home games bold

1983-84 Rowdies Indoor Individual Statistics

Record: 9-23 Home: 4-12 Away: 5-11

							P/							
No.	Name	GP	GS	SH	BL	FL	PIM	C/E	+/-	PPG	GWG	G	A	TP
10	Tatu	30	24	194	3	45	6/12	1/0	- 14	9	3	49	11	60
15	Peter Roe	26	7	117	17	56	17/34	5/0	-26	4	1	22	13	35
11	Manny Rojas	25	19	93	8	16	3/9	0/1	-14	0	0	13	22	35
12	Perry Van Der Beck	32	22	106	15	83	8/16	1/0	- 25	3	0	18	16	34
14	Flemming Lund	32	20	27	25	65	4/8	0/0	-14	0	0	2	21	23
19	Neill Roberts	22	5	43	9	45	4/8	0/0	- 13	0	0	15	7	22
18	Mark Karpun	27	4	45	3	32	2/4	0/0	-17	5	3	12	9	21
6	Mike Connell	30	13	55	54	72	15/33	3/1	-28	0	0	10	8	18
2	Gregg Thompson	30	14	49	36	54	5/10	0/0	- 19	0	0	9	9	18
7	Steve Wegerle	25	3	48	3	14	3/6	0/0	-26	1	0	5	11	16
16	Pedro DeBrito	22	6	52	4	39	5/10	0/0	-12	0	0	9	6	15
5	Frantz Mathieu	23	16	31	21	30	4/8	0/0	-17	0	1	5	8	13
3	Glenn Myernick	23	4	21	32	24	3/6	0/0	- 1	0	0	3	3	6
17	Roy Wegerle	7	3	13	0	4	0/0	0/0	- 5	0	1	3	2	5
1	Jurgen Stars	26	25	0	1	9	8/16	1/0	-16	0	0	0	3	3
20	Tommy King	5	0	3	0	5	0/0	0/0	+ 1	0	0	1	0	1
	Franz Gerber	1	0	0	0	0	0/0	0/0	0	0	0	0	0	0
25	Mark Longwell	2	0	1	1	2	1/2	0/0	0	0	0	0	0	0
0	Arnie Mausser	8	7	0	0	1	1/2	0/0	-23	0	0	0	0	0
	TOTAL	32	32	898	232	596	90/186	11/2	-269	22	9	177	149	326
	Opponents	32	32	909	254	599	86/175	11/1	+277	24	23	225	192	417

NOTE: Goals and total points include 1 own goal. P/PIM includes 2 bench mins.

	Penalty Kicks/ Attempts	Shootout Goals/ Attempts	Shorthanded Goals
ROWDIES	2/2	0/0	1
Opponents	2/2	0/2	6

Goalkeeper Statistics

No.	Name	GP	GS	MIN	SH	svs	PIM	PK/	SO/ A	so	GA	GAA	W-L
0	Arnie Mausser	8	7	402:43	176	83	2	0/0	0/0	0	8	7.16	1-5
1	Jurgen Stars	26	25	1506:05	725	371	16	2/2	0/2	0	171	6.81	8-18
6	Mike Connell	4	0	11:23	8	1	0	0/0	0/0	0	6	32.06	0-0
14	Flemming Lund	1	0	:02	0	0	0	0/0	0/0	0	0	0.00	0-0
18	Mark Karpun	1	0	1:03	0	0	0	0/0	0/0	0	0	0.00	0-0
/ha	TOTALS	32	32	1921:16	909	455	18	2/2	0/2	0	225	7.03	9-23
	Opponents	32	32	1921:16	898	489	18	2/2	0/0	0	177	5.53	23-9

Quarter Statistics

ROWDIES	46	38	53	40	0	177		224	201	225	247	1	898
Opponents	51	56	62	55	1	225		221	235	225	227	1	909
Fouls	1	2	3	4	ОТ	Т	Blocks	1	2	3	4	ОТ	Т
ROWDIES	145	147	166	138	0	596	13	61	65	56	50	0	232
Opponents	156	136	164	143	0	599		67	60	57	70	0	254

1 2 3 4 OT T Shots 1 2 3 4 OT T

rower riays doals	G	All	E1170	renalty Killings	G	All	E1170
ROWDIES	22	74	30%		26	72	64%
Opponents	26	72	36%		22	74	70%

Attendance

Rowdies All Time Roster (through Indoor 83-84)

Name	No.	Pos.	Outdoor	Indoor
Allardyce, Sam	32	Def	83	Tank -
Alston, Adrian	9	For	78	78
Alvarez, Javier	19	MF		75
Anderson, lan	3	Def	77,81	Rojes _ PE P
Anderson, Peter	12,9	For	78-80	80
Andruszewski, Manny	21	Def	79-80	81
Auguste, Arsene	18,4	Def	75,78-79	76-77,79-80
Austin, Eddie	17	MF	75-76	76
Babington, Carlos	22	MF	82	_
Bailey, Keith	23	MF	80-81	82
Bandov, Boris	20	For	77	78
Baralic, Peter	15,22	MF	79-80,83	80
Bates, Bruce	21 13	Def Def	82 82	82
Bennett, Carl	9	For	75-76	76
Best, Clyde Bilecki, Zeljko	2	GK	79-80	79-80
Bleum, John	16	Def	75-76	76
Bonvallet, Eduardo	20	MF	83	and a magnitude
Boric, Tom	20,13	GK	82,83	
Boyle, John	4,21	MF	75,77	75
Brand, Jack	0	GK	82	
Cantillo, Ringo	5	MF	76	75
Chandler, Peter	24,14	Def	78	81 .
Clinton, Kevin	22	GK	80-81	80-81
Collins, Tim	15	Def	20 Ro-us 2,	79
Connell, Mike	6	Def	75,77-83	75,77-84
Crudo, Tony	23,17	MF	77-79	78-79
DeBrito, Pedro	16	For	82	82-84
Droege, Don	17	Def	82	
DuBose, Winston	18,1	GK	77-81	77,79-82
Eagan, Kevin	17	Def	77-78	77-78
Easton, Jim	23	MF	83	75
Engerth, Eddie	10	For	79-81	75 80-81
Fabbiani, Oscar	20	For	81-83	82
Fernando, Luis	26,9 14	For For	76-78	76-78
Fink, Joe Fleeting, Jim	3	Def	78	7070
Firmani, Eddie	18	For	75	special(AsimAy.
Garber, Randy	8	MF	75-76	75-76
Gerber, Franz	7	For	83	Hamara <u>a</u> lligh, 2
Gilbert, Skip	00	GK	83	
Glover, Lenny	19,11	MF	76-77	77
Gorman, John	3	Def	79-82	80-82
Grnja, John	23	For	79	· Bedinin—pa0
Gruber, Peter	2	Def	82	82
Hammond, Paul	1	GK	75,77-78	77-78
Hartze, Bernard	7	For	75	75
Hewitt, Mike	1	GK	75	75
Issacson, Bob	12	For	-	75
Ivanchukov, Sandje	22,18	Def	78-80	79-80
Jaiminho	27	For	70	82
Johns, Nicky	27	GK	78	dua - Contanto
Jump, Stewart	13 18	Def For	75-77 83	83-84
Karpun, Mark	10	011	81	05-04
Keelan, Kevin	13	For	-	83-84
King, Tommy Kinsella, Tony	14	MF	81	-
Kitchener, Barry	22	Def	79	
Kozic, Refik	4	Def	80-83	81-82
Lacevic, Michel	16	MF	83	1, R. Vge-de
Lezac, Ziggy	13	Def	R/—pris.	75
Lima, Antonio	9	For	ance_ 19,964 to	75
Lindsay, Mark	15	MF	75-77	76-77
Linton, Malcolm	5	Def	75	76
Longwell, Mark	25	Def	83	83-84
Lund, Flemming	14	MF	83	83-84
MacWilliams, Dave	13	For	79	79
Marsh, Rodney	10	MF	76-79	76-79

Name	No.	Pos.	Outdoor	Indoor
Mathieu, Frantz	5	Def	_	83-84
Maurer, Tom	19	MF		79-80
Mausser, Arnold	0,1	GK	76	76-77,83-84
McGuire, Mick	13	MF	78	dole-
McLeod, Wes	8	MF	77-83	77-84
Mehmet, Dave	15	MF	81	_
Mirandinha	26,11	For	78-79	79
Molina, J.C.	14	MF	83	
Moore, Terry	17	Def	81-82	82
Moss, David	25	For	81	E Jom Box
Mott, Paul	17	Def	80	81
Myernick, Glenn	3	Def	83	83-84
Newman, Guy	16	Def		78
Nogly, Peter	5	82-83	DE CHANTEL OR	
Oliveira, Marcelino	11	MF	82	NUSUAGE 1
Olivera, Washington	18	For	80-81	81-82
Paddon, Graham	11	For	78	78
Papadakis, Nick	9	For	75	75
Papandrea, Luis	15	Def	78	M UNDET
Perez, Hugo	19,25,27	For	81-83	82
Pesa, Njego	11,14	For	82	82
Pringle, Alex	3	Def	75-77	75-77
Quraishi, Farrukh	2,16	Def	75-77,79-80	75-81
Radonjic, Mojas	11	For	79	THE T
Robb, David	5	For	77-78	78
Roberts, Neill	19	For	80-81	81-84
Roe, Paul	21	For	and the same of the	82
Roe, Peter	15,24	Def	81-83	82-84
Rojas, Manny	11	MF	83	83-84
Scullion, Stewart	10.7	For	75-76	76
Sissons, John	14	MF	75	_
Smethurst, Derek	12	For	75-78	76-78
Smith, Tommy	4	Def	76	
Stars, Jurgen	1,20	GK	82-83	82-84
Stefanovic, Radomir	22	Def	77	_
Stetler, Bob	1	GK	76	75-76
St. Lot, Frantz	19	Def	77-78	78
Sweetzer, Billy	16	Def	81	THUL
Taber, Dave	11	MF	80-81	81
Tatu	10,14	For	82-83	82-84
Thompson, Gregg	2	Def	83	83-84
Van Der Beck, Perry	21,12	MF	78-82	79-80,83-84
Van Der Veen, Jan	5,17	MF	79-81,83	79-81
Vigliotti, Ray	16	Def	is that by mo	82
Wark, Doug	11	For	75-76	75-76,80
Wegerle, Roy	17	MF	minimum — unum I	83-84
Wegerle, Steve	7	For	77-81	77,79-81,83-84
Wit, Dennis	11,16	MF	76-77	77
Worthington, Frank	9	For	81	
Zequinha	7	For	82	82

Tampa Bay Rowdies

Alphabetical Roster

Player	No.	Position	Age	Ht.	Wt.
Tom Boric	0	Goalkeeper	23	6-0	172
Mike Connell	6	Defender	27	6-0	160
Mark Karpun	18	Forward	20	6-1	165
Refik Kozic	4	Defender	32	6-0	177
Stuart Lee	9	Forward	31	5-8	150
Arnie Mausser	1	Goalkeeper	29	6-1	197
Wes McLeod	8	Midfielder	26	5-9	149
Glenn Myernick	3	Defender	28	5-10	183
Dave Power	24	Midfielder	30	5-8	170
Neill Roberts	19	Forward	30	6-2	175
Peter Roe	15	Defender	28	5-8	150
Tatu	10	Forward	21	5-7	158
Gregg Thompson	2	Defender	23	5-9	165
Tony Towers	11	Midfielder	32	5-10	154
Perry Van Der Beck	12	Midfielder	24	6-0	152
Roy Wegerle	17	Forward	20	5-11	170
Steve Wegerle	7	Forward	30	5-9	152

Numerical Roster

No.	Name	Position	Age	Ht.	Wt.
0	Tom Boric	Goalkeeper	23	6-0	172
1	Arnie Mausser	Goalkeeper	29	6-1	197
2	Gregg Thompson	Defender	23	5-9	165
3	Glenn Myernick	Defender	28	5-10	183
4	Refik Kozic	Defender	32	6-0	177
6	Mike Connell	Defender	27	6-0	160
7	Steve Wegerle	Forward	30	5-9	152
8	Wes McLeod	Midfielder	26	5-9	149
9	Stuart Lee	Forward	31	5-8	150
10	Tatu	Forward	21	5-7	158
11	Tony Towers	Midfielder	32	5-10	154
12	Perry Van Der Beck	Midfielder	24	6-0	152
15	Peter Roe	Defender	28	5-8	150
17	Roy Wegerle	Forward	20	5-11	170
18	Mark Karpun	Forward	20	6-1	165
19	Neill Roberts	Forward	30	6-2	175
24	Dave Power	Midfielder	30	5-8	170

Hometown	Citizenship	'83 Club	Years w/ Rowdies
Winnipeg	Canadian	Rowdies (NASL)	3
Johannesburg	South African	Rowdies (NASL)	9
Vancouver	Canadian	Rowdies (NASL)	3
Backo Nova Seto	Yugoslavian	Rowdies (NASL)	5
Manchester	English	Los Angeles Lazers (MISL)	1
Brooklyn	United States	Rowdies (NASL)	2
Vancouver	Canadian	Rowdies (NASL)	8
Trenton, NJ	United States	Rowdies (NASL)	2
Liverpool	United States	Lightin' (ASL)	1
Durban	South African	Toronto (NASL)	3
Manchester	Canadian	Rowdies (NASL)	4
Mairinque	Brazilian	Rowdies (NASL)	3
San Jose	United States	Rowdies (NASL)	2
Manchester	English	Montreal (NASL)	1
St. Louis	United States	Rowdies (NASL)	5
Pretoria	South African	Univ. of S. FL.	1
Pretoria	South African	Ft. Lauderdale Strikers (NASL) 6

Hometown	Citizenship	'83 Club	Years w/ Rowdies
Winnipeg	Canadian	Rowdies (NASL)	3
Brooklyn	United States	Rowdies (NASL)	2
San Jose	United States	Rowdies (NASL)	2
Trenton, NJ	United States	Rowdies (NASL)	2
Backo Nova Seto	Yugoslavian	Rowdies (NASL)	5
Johannesburg	South African	Rowdies (NASL)	9
Pretoria	South African	Ft. Lauderdale Strikers (NASL)	6
Vancouver	Canadian	Rowdies (NASL)	8
Manchester	English	Los Angeles Lazers (MISL)	1
Mairinque	Brazilian	Rowdies (NASL)	3
Manchester	English	Montreal (NASL)	1
St. Louis	United States	Rowdies (NASL)	5.
Manchester	Canadian	Rowdies (NASL)	4
Pretoria	South African	Univ. of S. FL.	1
Vancouver	Canadian	Rowdies (NASL)	3
Durban	South African	Toronto (NASL)	3
Liverpool	United States	Lightin' (ASL)	1

The Rowdies Draft

1975 College Draft

1. Farrukh Quraishi

2. Randy Garber

3. Bob Isaacson

4. John Bleum

Oneonta State, NY Penn State, PA Hartwick College, NY Hartwick College, NY Midfielder Midfielder Forward Defender

1976 College Draft

1. Colin Fowles

2. Bill Polack

2. Paul Korn

3. Chris Whitworth

3. Larry Byrne

3. Conn Foley

4. Jose Casals

4. B.J. Woodward

Akron University, OH U. of San Francisco, CA U. of Washington

U. of South Florida U. of South Florida

L.I.U., NY

Jersey City State, NJ U. of North Carolina

Midfielder Defender Forward Defender Midfielder Defender Forward Forward

1977 College Draft

1. Paul Dueker

1. Kevin Eagan

2. Mike Knott 2. Steve Klaasen

3 Ed Renaud

3. Frank Vinciquerra

4. Howard Charbonneau

Akron University, OH U. of South Florida

U. of South Florida Brockport St. College, NY

Quincy College, IL Quincy College, IL Hartwick College, NY Goalkeeper Defender Defender Defender Defender Defender

Defender

1978 High School and College Draft

2. Dave Andrzeiewski

2. Dan Flynn

3. Perry Van Der Beck

3. Sandje Ivanchukov

3. Tom Maurer 3. Hyon Lee

U. of Maryland St. Louis, MO

Aguinas High School, MO Howell Township H.S., NJ

Pennsbury, H.S., PA St. Pete H.S., FL

Defender Defender Midfielder Defender Midfielder Forward

1979 High School and College Draft

1. Dave MacWilliams

2. Dan Gallagher

Philadelphia Textile Penn State

Forward Goalkeeper

1980 High School and College Draft

1. Paul Mott

1. Eddie Dietz 2. Kevin Clinton

3. Nico Courouras

3. Robert Butler

3. Gary Davies

4. Peter Charbonneau

Dartmouth Colorado College

Ulster, C.C., NY Chico State, CA

Meramec C.C. Oneonta State, NY Hartwick College, NY Defender Forward Goalkeeper Goalkeeper Goalkeeper Defender Forward

1981 High School and College Draft

1. John Stollmeyer

1. Joe Ulrich

2. Daryl Doran 3. Tim Wittman

4. Tony Pensato

Jefferson H.S., VA Ulster C.C., NY

Christian Bros., Aca., MO Calvert Hall H.S., MD

Sutherland H.S., Vancouver B.C.

Midfielder Midfielder Midfielder Forward Forward

1982 High School and College Draft

1. Pedro DeBrito

2. Jim Easton

3. Matty Miller

4. Kirk Shermer

Univ. of Connecticut, CT

Vancouver, B.C.

Sutherland H.S., Sistertian H.S., TX Fresno State, CA Midfielder Midfielder

Midfielder Goalkeeper

1983 High School and College Draft

1. Gregg Thompson 2. Mike Fall 3. John Shannon 4. Frank Ciliberto

Indiana University Univ. of Tampa Fordham University Cortland State Univ. Defender Midfielder Forward Defender

1984 High School and College Draft

1. Roy Wegerle 3. Rick Bratincevic 4. Ken Lolla

University of South Florida University of Central Florida Duke University

Forward Goalkeeper Midfielder



Rowdies Results Year By Year

	Recor	d (16	-6)	Hon	ne (9-2) Away (7-4)	
			(1-0	OT)	(1-1 T	B)		
4/26	Rochester	2-1		W	7/23	Miami	5-1	W
5/3	New York	1-0		W	7/26	Washington	3-1	W
5/9	at Washington	0-3		L	7/29	at Philadelph	nia 1-0	(OT) W
5/14	Boston	3-1		W	8/2	at Washingt	on 1-3	L
5/17	at Hartford	3-1		W	8/6	Chicago	0-3	L
5/21	at Baltimore	2-1		W	8/9	at Toronto	1-3	L
5/28	Dever	3-2		W		4	6 Goals	For
5/31	at San Antonio	4-0		W		2	6 Goals	Against
6/6	at Miami	1-0		W		107F D		
6/11	Miami	0-1		L		1975 P		
6/13	at Philadelphia	2-1		W	Reco	ord (3-0) Hom	e (2-0) A	way (1-0)
6/20	at Dallas	0-1	(TB)	L	8/13	Toronto	1-0	W
6/21	at St. Louis	2-1	(TB)	W	8/16	Miami	3-0	W
6/28	Baltimore	6-1		W	8/24	at Portland_	2-0	W
7/12	Baltimore	4-0		W			6 Goals I	For
7/19	Philadelphia	2-1		W			0 Goals	Against

	Record	(18-			e (12-0		(0-0)			
			(3-1	OT)	(1-0 T	B)				
4/24	Chicago	2-1		W	7/21	Philadelphi	a	2-1	(OT)	W
4/30	Boston	1-0		W	7/24	Miami		4-1		W
5/2	at Washington	0-2		L	7/30	at Hartford		7-0		W
5/7	at Chicago	1-0	(OT)	W	8/1	at Boston		4-2		W
5/14	Seattle	3-2		W	8/7	Minnesota		2-1		W
5/16	at Toronto	0-2		L	8/11	at Rochester	1	1-2		L
5/19	Hartford	5-2		W	8/14	at Portland		3-2	(OT)	W
6/6	New York	5-1		W			8 Go	ale E	or	
6/8	at Philadelphia	1-2		L			15000		Agains	+
6/12	San Antonio	1-0	(TB)	W						
6/18	at San Diego	2-0		W		1976 P	layo	offs		
6/19	at Los Angeles	1-2	(OT)	L		Record (1-1				
6/23	Rochester	2-0		W	8/20	New York		3-1		W
7/2	at Miami	2-1		W	8/24	Toronto		0-2		L
7/10	Washington	1-0		W			3 Go	olo F		
7/14	at New York	4-5		L						
7/17	Toronto	4-1		W			3 Go	als A	gains	t

	Record (14-1	2) Home (1-0 OT)			0)		
4/9	at Dallas	1-2	L	7/6	Washington	1-2		L
4/16	Chicago	4-0	W	7/9	Las Vegas	4-1		W
4/24	at Washington	1-0	W	7/13	Los Angeles	4-1		W
4/30	Rochester	3-1	W	7/16	at Minnesota	0-1		L
5/7	Ft. Lauderdale	1-0	W	7/20	Portland	3-2	(OT)	W
5/13	Connecticut	4-0	W	7/23	Toronto	2-0		W
5/15	at Connecticut	4-1	W	7/27	at Portland	1-4		L
5/20	at Chicago	3-4	L	7/30	St. Louis	3-2	(SO)	W
5/22	at Toronto	0-4	L	8/5	at St. Louis	0-1		L
5/29	New York	4-2	W		55.0	oals F	or	
6/5	at Rochester	0-2	L			ioals A		+
6/11	Vancouver	1-2	L					
6/19	at New York	1-3	L		1977 Play	offs	•	
6/22	Hawaii	4-3	(SO) W		Record (0-1) Av	way (0-	-1)	
6/25	at Seattle	0-3	L	8/10	at New York	0-3		L
6/27	at San Jose	4-1	W					
7/1	at Ft. Lauderdale	2-3	L					

Record	(18-12)	Home	(11-4)	Away	(7-8)
	12.1	OTI (O	1 501		

			120	0.,	10 10	01			
4/1	Memphis	2-1		W	7/22	New England	3-1		W
4/9	at New England	2-1		W	7/26	at Ft. Lauderdale	2-1		W
4/16	at Detroit	2-1		W	7/30	at New York	1-2		L
4/22	San Jose	3-4	(SO)	L	8/2	Toronto	5-1		W
4/30	New York	2-5		L	8/4	at Houston	3-2		W
5/7	at San Jose	0-1		L		63 Go	als Fo	or	198
5/9	at California	0-3		L		50 Go			t
5/13	Philadelphia	4-0		W		as San Diego	jegly	3	
5/17	San Diego	4-1		W					
5/20	at Washington	1-2		L					
5/24	Minnesota	2-3		L		4070 DI			
6/1	at Vancouver	0-1		L		1978 Play	offs		
6/4	at San Diego	0-1		L		Record (3-3) Hor			
6/7	Oakland	1-0		W		Away (1-2) Min			
6/10	Houston	2-0		W	8/8	Chicago	3-1		W
6/14	at Chicago	5-4		W	8/14	at San Diego	1-0		W
6/17	Ft. Lauderdale	3-2	(OT)	W	8/17	San Diego	1-2		L
6/21	Portland	2-0	(01)	w		Mini Game	1-0		W
6/25	at Rochester	1-2		L	8/20	at Ft. Lauderdale	2-3		L
6/28	at Toronto	2-1		W	8/23	Ft. Lauderdale	3-1		W
7/1	Washington	3-2		w		Mini Game	1-0	(SO)	W
7/4	Rochester	1-0	(OT)	W	8/27	at New York	1-3		L
7/8	at Tulsa	3-0	1017	W		13 Gc	als F	or	
7/11	at Philadelphia	2-3		L		10 Gc	als A	gains	t
		2-3		L					
7/19	Chicago	2-3		-					

Record (19-11) Home (13-2) Away (6-9) (1-3 OT) (1-0 SO)

3/31	at Memphis	2-1		W	7/28	Detroit	5-2		W
4/7	New England	2-0		W	8/1	at Washington	1-5		L
4/14	Toronto	7-1		W	8/3	Dallas	1-2		L
4/21	Philadelphia	2-1		W	8/8	at New York	3-4		L
4/25	at Toronto	1-2		L	8/12	at Detroit	1-2		L
4/28	at Ft. Lauderdale	2-1		W		67	Goals F	or	
5/5	at Atlanta	0-4		L		46	Goals A	qains	t
5/12	New York	3-2		W					
5/16	at San Diego	1-0		W					
5/19	at Los Angeles	0-1		L					
5/30	Memphis	2-1		W		1070 DIa			
6/2	Seattle	3-0		W		1979 Pla			
6/6	at Philadelphia	0-3		L		Record (5-2) H	ome (3	(0)	
6/9	Washington	1-0		W	0/45	Away (2-2) N)	14/
6/13	San Jose	3-2	(SO)	W	8/15	at Detroit	1-0		W
6/16	at New England	3-1		W	8/19	Detroit	3-1	(00)	W
6/20	Houston	4-0		W	8/23	at Philadelphia	3-2	(SO)	W
6/23	Ft. Lauderdale	1-2	(OT)	L	8/25	Philadelphia	1-0		W
6/27	at California	1-2	(OT)	L	8/30	at San Diego	1-2		L
6/29	at Edmonton	4-2		W	9/2	San Diego	3-2	(SO)	W
7/4	Rochester	4-0		W		Mini Game	1-0		W
7/11	California	6-2		W	10/8	Vancouver			
7/14	Edmonton	1-0	(OT)	W		@N.Y	1-2		L
7/21	at Chicago	2-1		W			Goals F		
7/24	at Rochester	1-2	(OT)	L		7	Goals A	gains	t

Record (19-13)	Home (13-3)	Away (6-10)
----------------	-------------	-------------

			(1-0	OT)	(2-1 S	0)		
3/28	Washington	3-2	(SO)	W	7/16	at San Jose	3-0	W
4/5	Philadelphia	3-1		W	7/19	at San Diego	0-3	L
4/12	Chicago	1-2		L	7/23	at Washington	1-2	L
4/20	at New York	2-4		L	8/2	Ft. Lauderdale	1-0	W
4/26	Rochester	2-0		W	8/9	Houston	3-1	W
5/3	at Portland	1-0		W	8/13	Detroit	3-2	W
5/7	at Edmonton	0-2		L	8/17	at Toronto	4-1	W
5/11	at Philadelphia	2-1		W	8/20	Toronto	5-1	W
5/18	Vancouver	3-2		W	8/22	at New England	0-1	L
5/24	New England	2-1		W		67 G	oal For	e to a
5/31	Tulsa	3-1		W		46 Gc	als Ag	ainst
CIE	at Houston	2-3		1				
6/5				_		4000 DI		
6/8	at Ft. Lauderdale	2-1	(OT)	W		1980 Play	offs	
6/8 6/10	at Ft. Lauderdale at Memphis	2-1 0-2		L		1980 Play Record (3-1) Hor		0)
6/8 6/10 6/14	at Ft. Lauderdale at Memphis New York	2-1 0-2 4-3	(OT)	W		Record (3-1) Hor Away (1-1) Mir	me (2-0 ni (0-1)	
6/8 6/10 6/14 6/17	at Ft. Lauderdale at Memphis New York at Minnesota	2-1 0-2 4-3 1-4		L	8/27	Record (3-1) Hor Away (1-1) Mir at New England	me (2-0 ni (0-1) 1-0	W
6/8 6/10 6/14 6/17 6/20	at Ft. Lauderdale at Memphis New York at Minnesota at Rochester	2-1 0-2 4-3 1-4 0-2		W L L	8/30	Record (3-1) Hor Away (1-1) Mir at New England New England	me (2-0 ni (0-1) 1-0 4-0	
6/8 6/10 6/14 6/17 6/20 6/25	at Ft. Lauderdale at Memphis New York at Minnesota at Rochester San Diego	2-1 0-2 4-3 1-4 0-2 2-0	(SO)	W L L W	8/30 9/4	Record (3-1) Hor Away (1-1) Min at New England New England at San Diego	me (2-0 ni (0-1) 1-0 4-0 3-6	W W L
6/8 6/10 6/14 6/17 6/20 6/25 6/28	at Ft. Lauderdale at Memphis New York at Minnesota at Rochester San Diego at Dallas	2-1 0-2 4-3 1-4 0-2 2-0 0-1		W L L	8/30	Record (3-1) Hoi Away (1-1) Mir at New England New England at San Diego San Diego	me (2-0 ni (0-1) 1-0 4-0 3-6 6-0	W L W
6/8 6/10 6/14 6/17 6/20 6/25 6/28 7/4	at Ft. Lauderdale at Memphis New York at Minnesota at Rochester San Diego at Dallas California	2-1 0-2 4-3 1-4 0-2 2-0 0-1 1-3	(SO)	W L W L L	8/30 9/4	Record (3-1) Hor Away (1-1) Min at New England New England at San Diego	me (2-0 ni (0-1) 1-0 4-0 3-6 6-0	W W L
6/8 6/10 6/14 6/17 6/20 6/25 6/28 7/4 7/6	at Ft. Lauderdale at Memphis New York at Minnesota at Rochester San Diego at Dallas California at Chicago	2-1 0-2 4-3 1-4 0-2 2-0 0-1 1-3 2-1	(SO)	W L L W L L W	8/30 9/4	Record (3-1) Hor Away (1-1) Mir at New England New England at San Diego San Diego Mini Game	me (2-0 ni (0-1) 1-0 4-0 3-6 6-0	W W L W (SO) L
6/8 6/10 6/14 6/17 6/20 6/25 6/28 7/4	at Ft. Lauderdale at Memphis New York at Minnesota at Rochester San Diego at Dallas California	2-1 0-2 4-3 1-4 0-2 2-0 0-1 1-3	(SO)	W L W L L	8/30 9/4	Record (3-1) Hor Away (1-1) Min at New England New England at San Diego San Diego Mini Game	me (2-(ni (0-1) 1-0 4-0 3-6 6-0 1-2	W W L W (SO) L

Record	(15-17)	Hom	e (11-5)	Away	(4-12)
	(0-	2 OT)	(2-0 SO)		

3/28	Tulsa	0-2		L	7/8	San Jose	4-2	W
4/4	Toronto	4-3		W	7/11	at San Diego	3-4	(OT) L
4/11	Atlanta	1-3		L	7/15	at California	5-1	W
4/18	at Jacksonville	2-0		W	7/18	at Atlanta	1-2	L
4/24	Jacksonville	1-2		L	7/22	Jacksonville	2-1	W
4/26	at New York	1-4		L	7/28	at Montreal	2-3	L
5/1	at Washington	1-4		L	8/1	Los Angeles	2-1	W
5/3	at Chicago	1-3		L	8/9	at Ft. Lauderdale	0-1	L
5/9	Washington	3-1		W	8/12	Atlanta	6-0	W
5/16	Ft. Lauderdale	1-0	(SO)	W	8/16	Ft. Lauderdale	3-2	W
5/20	at Ft. Lauderdale	2-3	(OT)	L		61 Go	als F	or
5/23	at Jacksonville	0-2		L		50 Go	als A	gainst
5/30	New York	2-1		W				
6/3	at Seattle	4-3	(SO)	W		1981 Play	otts	
6/7	at San Jose	1-2		L	Reco	ord (3-2) Home (1-	1) Aw	/av (2-1)
6/10	at Los Angeles	0-2		L	8/23	Vancouver	4-1	W
6/13	Montreal	1-0		W	8/26	at Vancouver	1-0	W
6/17	at Toronto	1-0		W	9/2	New York	3-6	L
6/20	Vancouver	1-3		L	9/5	at New York	3-2	(SO) W
6/23	at Atlanta	4-5		L	9/9	at New York	0-2	L
6/27	California	3-2		W		15 Go	als F	or
7/4	San Diego	1-2		L				gainst

Record (12-20) Home (8-8) Away (4-12)

		BEN N	(2-1	OT)	(1-2 S	0)			
4/3	Tulsa	3-1	19	W	6/23	San Jose	2-1	(OT)	W
4/10	Ft. Lauderdale	2-3		L	6/26	Vancouver	2-5		L
4/18	at New York	0-2		L	6/30	at Jacksonville	0-4		L
4/24	Toronto	1-2	(OT)	L	7/4	Jacksonville	2-0		W
4/30	at Jacksonville	0-2		L	7/7	Chicago	1-2	(SO)	L
5/2	at Montreal	2-1	(OT)	W	7/10	at San Diego	1-2		L
5/5	at Ft. Lauderdale	3-2		W	7/15	at Tulsa	0-3		L
5/7	Seattle	1-0		W	7/17	at Seattle	4-3	(SO)	W
5/15	Portland	1-2	(SO)	L	8/4	at Chicago	1-3		L
5/19	Jacksonville	0-2		L	8/8	at Portland	0-5		L
5/22	at San Jose	2-6		L	8/10	Montreal	0-3		L
5/29	Edmonton	4-1		W	8/13	San Diego	3-1		W
6/2	Tulsa	2-0		W	8/18	at Ft. Lauderdale	1-2		L
6/5	at Tulsa	0-2		L	8/22	at Toronto	2-9		L
6/9	Ft. Lauderdale	4-2		W		47 Go	als F	or	
6/12	New York	0-2		L		77 Go	als A	gains	t
6/16	at Vancouver	0-3		L					
6/20	at Edmonton	3-1		W					

Record (7-23) Home (6-9) Away (1-14) (2-3 OT) (0-0 SO)

			120	U :,	1000			
4/22	Tulsa	4-3		W	7/13	Team America	2-1	(OT) W
4/24	at Montreal	1-3		L	7/16	at Chicago	1-4	L
4/30	at Tulsa	0-1		L	7/20	at Golden Bay	1-2	(OT) L
5/7	Montreal	3-2	(OT)	W	7/23	New York	4-5	L
5/11	at Toronto	1-3		L	7/30	San Diego	0-2	L
5/14	Vancouver	1-2		L	8/5	Chicago	4-3	W
5/20	Toronto	0-3		L	8/7	at Team America	4-1	W
6/1	Team America	3-1		W	8/12	at San Diego	1-9	L
6/4	at Ft. Lauderdale	3-4		L	8/17	at Tulsa	1-4	L
6/9	at Team America	0-1		ī	8/24	Ft. Lauderdale	1-2	L
6/11	Seattle	3-4	(OT)	L	8/28	at New York	1-3	L
6/15	San Diego	4-0	, , ,	w	8/31	at Ft. Lauderdale	0-5	L
6/18	at Golden Bay	0-1		L	9/3	Tulsa	1-3	L
6/26	at Vancouver	1-4		ī	4	48 Go	ale F	or
7/1	at Seattle	0-6		ī				Against
7/4	Golden Bay	1-2	(OT)	ī		87 G0	ais F	ryamst
	Ft. Lauderdale	2-3	(01)	-				
7/9	rt. Lauderdale	2-3		-				

All Time Records

Total – 138-120 Home – 94-35 Away – 44-85 Overtime – 13-10 Tiebreakers – 2-1 Shootout—8-4 Goals For—512 Goals Against—457 Playoffs—18-10



Rowdies International Results

1976	110039			
	Tour o			201
1/13	National Team of Haiti	1-1		Fink
1/15	National Team of Haiti	0-1	(L)	Wall to the second of the second
1/17	Racing Club of Haiti	4-1		(Fink 2, Marsh, Smethurst
1/19	Victory Club of Haiti	2-1	(W)	(Marsh, Smethurst)
1977				
3/5	Zenit-Leningrad (U.S.S.R.)	0-1	(L)	ZL - (Melnikov)
6/13	Roma F. C. (Italy)	1-1	(T)	TB - (Alston);
10/13	People's Republic of China	1-2	//)	R - (Musiello) TB - (Lindsay); PRC -
10/13	People's Republic of China	1-2	(L)	(Chih Shang-Pin,
				Shen Hsiang-Fu)
1978 5/28	Manchester United	2-1	(W)	TB - (Connell, Robb);
3/20	Wallenester Officea	1	1007	MU - (Pearson)
1979 2/17	Moscow Dynamo	1-1	(T)	TB - (Wegerle);
2/1/	Woscow Dynamo	1-1	(1)	MD - (Chershkovich)
1980 7/25	Nottingham Forest	0-0	(T)	
7720	Trotting num rotost			
	99.0480911		SEA	
	United King			
9/28	Luton Town	1-0		(Roberts)
10/1	Birmingham City	0-0	(T)	(D-1)
10/6 10/8	Linfield of North Ireland St. Mirren's of Scotland	1-3	(L) (L)	(Roberts) (Baralic, Roberts)
10/8		1-1	(T)	
10/13	Nottingham Forest	1-7	(L)	
1982				
	Sunshine Inter	natio	nal	Series
7/24	Sao Paulo 2 at Ft. Lauderdale 1			ato 2); FL - (Hudson)
	Ipswich Town 3 at Tampa Bay 1	IT -		cher, Kinsella, Brazil); (Fernando)
7/28	lpswich Town 1 at	IT -	(Gat	es)
	Ft. Lauderdale 0	0.0	-	. 0 510
	Sao Paulo 3 at Tampa Bay 2	SP -		rton, Cesar, Edel); (Fernando, Kozic)
*7/31	Ipswich Town 0 vs.	SP -	(Jain	ninho)
	Sao Paulo 1			

*Final games played as double header at Tampa Stadium

FL - (Meschbach, Miller, Kirschner);

TB - (DeBrito)

Ft. Lauderdale 3 vs.

Tampa Bay 1

Championship Team - Sao Paulo Football Club Most Valuable Player - Jan Van Beveren, Ft. Lauderdale Leading Scorer - Luis Fernando, Tampa Bay

Sunshine International Series

5/25 Manchester City 1 at Tampa Bay 0 MC - (Tueart)


5/28 Jau XV 1 at Tampa Bay 3 Jau - (Bueno); TB - (Fernando 2, Nogly)

1984

Arrow Air-Anglo-American Cup

4/8 Tampa Bay 0 @ Hull City 3 HC (Roberts, McClaren, Massey PK)

4/10 Tampa Bay 1 @ Leeds United 4
TB (Wegerle) LU (Barnes, Butterworth, Ritchie, Gavin)



Rowdies Records At A Glance Team Records

Game

Goals

Most: 7 at Hartford 7/30/76; vs. Toronto 4/14/79 Most by opponents: 9 at Toronto 8/22/82, at San Diego 8/12/83

Assists

Most: 12 vs. California 7/11/79 Most by opponents: 18 at San Diego 8/12/83

Scoring Points

Most: 24 vs. California 7/11/79

Most by opponents: 36 at San Diego 8/12/83

Snots

Most: 37 vs. San Antonio 6/12/76

Most by opponents: 38 at San Diego 8/12/83

Fouls

Most: 30 vs. Vancouver 6/17/78

Most by opponents: 37 at Team America 6/9/83

Saves

Most: 18, Mausser vs. Washington 5/2/76, Hammond vs. New York 6/19/77

Most by opponents: 16, Hawaii 6/22/77

Season

Goals

Most: 67 - 1979 (30 games)

Most by opponents: 87 - 1983 (30 games)

Assists

Most: 91 - 1979 (30 games)

Most by opponents: 116 - 1983 (30 games)

Scoring Points

Most: 220 - 1979 (30 games)

Most by opponents: 290 - 1983 (30 games)

Shots

Most: 602 - 1978 (30 games)

Most by opponents: 599 - 1982 (32 games)

Fouls

Most: 506 - 1981 (32 games)

Most by opponents: 565 - 1983 (30 games)

Saves

Most: 220 - 1976 (24 games)

Most by opponents: 252 - 1976 (24 games)

Streaks

Longest Winning Streak

7 - 1975

Longest Losing Streak

6 - 1983

Longest Home Winning Streak

5 - 1975

Longest Home Losing Streak

2 - 1978, 1979, 1981, 1982, 1983

Longest Road Winning Streak

5 - 1975

Longest Road Losing Streak

10 - 1983

Individual Records

Most Games

Season: 32, Mike Connell 80-82, Refik Kozic 80-81, Perry Van

Der Beck 80, Peter Nogly 82 Career: 229, Mike Connell 75, 77-83

Most Minutes Played

Season: 2947 — Mike Connell 82 (32 games)
Career: 20749 — Mike Connell 75, 77-83 (229 games)

Most Goals

Game: 5 - Fabbiani vs. California 7/11/79 Season: 25 — Fabbiani 79 (26 games) Career: 57 — Smethurst 75-78 (71 games)

3 - Glover vs. New York 6/6/76, Wegerle vs. San Diego Game:

5/17/78, Marsh vs. Chicago 6/14/78, Wegerle vs. Toronto 4/14/79, Wegerle vs. Detroit 7/28/79, Wegerle vs. California 7/11/79, Van Der Veen vs. California 7/11/79.

Van Der Veen vs. San Jose 7/9/80 Season: 21 - Wegerle 79 (29 games) Career: 61 - Wegerle 77-81 (119 games)

Most Scoring Points

Game: 10 — Fabbiani vs. California 7/11/79 Season: 58 — Fabbiani 79 (30 games)

Career: 146 - Marsh (48 goals, 50 assists) 76-79 (94 games)

Most Shots

12 - Smethurst vs. San Antonio 6/12/76, vs. St. Louis Game:

7/30/77, Best vs. Boston 5/14/75 Season: 144 — Smethurst 75 (22 games) Career: 459 — Marsh 76-79 (94 games)

Most Fouls

Game: 7 -- Boyle vs. Philadelphia 7/19/75, Robb vs. New York

4/30/78

Season: 77 - Connell 1983 (30 games) Career: 441 - Connell 75, 77-83 (229 games)

Season: 6 - Mausser 1976 (24 games) Career: 11 - DuBose 77-81 (76 games)

Most Saves

Game: 18 - Mausser at Washington 5/2/76 Season: **200** — **Mausser 1976 (24 games)** Career: 418 — DuBose 77-81 (76 games)

Fewest Saves

Game: 0 - Nicky Johns vs. Houston 6/10/78, Zeljko Bilecki at

Atlanta 5/5/79

Rowdies Year By Year Leaders

				0 1111 1 0	892
	Minutes Played	. 13 van		Game Winning Go	
Yr.	Leader	Min.	Yr.	Leader	Gls.
75	Derek Smethurst	1955	75	Derek Smethurst	6
76	Derek Smethurst	2175	76	Derek Smethurst	7
77	Mike Connell	2381	77	Rodney Marsh	4
78	Mike Connell	2458 2739	78	Rodney Marsh	9
79 80	Mike Connell	2935	79 80	Oscar Fabbiani Oscar Fabbiani	5
80	Mike Connell Refik Kozic	2935	81	Frank Worthington	3
81	Refik Kozic	2902	01	David Moss	3
82	Mike Connell	2947		Luis Fernando	3
83	Mike Connell	2757	82	Luis Fernando	5
00	Gregg Thompson	2757	83	Tatu	2
	Gregg mempson	2,0,		THE REAL PROPERTY.	A ROTH
	Goals			Total Points	
Yr.	Leader	Gls.	Yr.	Leader	Pts.
75	Derek Smethurst	18	75	Derek Smethurst	42
76	Derek Smethurst	20	76	Derek Smethurst	47
77	Derek Smethurst	19	77	Derek Smethurst	42
78	Rodney Marsh	18	78	Rodney Marsh	52
79	Oscar Fabbiani	25	79	Oscar Fabbiani	58
80	Oscar Fabbiani	13	80	Steve Wegerle	33
81	Frank Worthington	11	81	Frank Worthington	38
82	Luis Fernando	16	82	Luis Fernando	35
83	Tatu	12	83	Manny Rojas	32
	Assists			Shots	
Yr.	Leader	Asts.	Yr.	Leader	Shts.
75	John Sissons	8	75	Derek Smethurst	159
76	Steward Scullion	10	76	Derek Smethurst	149
77	Rodney Marsh	11	77	Derek Smethurst	140
70	Steve Wegerle	11	78	Rodney Marsh	103
78	Rodney Marsh	16	79	Oscar Fabbiani	93
79	Steve Wegerle	21	80	Steve Wegerle	76
80	Jan Van Der Veen	17 16	81 82	Frank Worthington	87
81 82	Frank Worthington Carlos Babington	12	83	Luis Fernando Tatu	115 105
83	Manny Rojas	16	03	Tatu	100
00	manny mojao				
	Fouls			Cautions/Ejection	าร
Yr.	Leader	Fls.	Yr.	Leader	
75	John Boyle	68	75	John Boyle 4-C	
76	Clyde Best	51		Mark Lindsay, Clyde E	Best,
77	Mike Connell	49		Malcolm Linton 1-E	
78	David Robb	68	76	Rodney Marsh 5-C	
79	Mike Connell	61		No Ejections	
80	Refik Kozic	73	77	Rodney Marsh 5-C	
81	Terry Moore	72		Arsene Auguste, Adri	
82	Mike Connell	62		Alston, Mark Lindsay,	Derek
83	Mike Connell	77	70	Smethurst 1-E	
	And the terrorisms. 25		78	David Robb 4-C	
	Saves		79	David Robb 1-E Peter Baralic 4-C	
Yr.	Leader	Svs.	19		on Dor
75	Paul Hammond	99		Rodney Marsh, Jan V Veen 1-E	an Der
76	Arnie Mausser	217	80	Refik Kozic 5-C	
77	Paul Hammond	174	00	No Ejections	
78	Winston DuBose	231	81	Luis Fernando, Terry I	Moore
79 80	Zeljko Bilecki	275 570	0.	5-C, Frank Worthingto	
81	Winston DuBose Kevin Keelan	265		Dave Mehmet, Jan Va	
82	Jack Brand	92		Veen, Mike Connell,	
83	Jurgen Stars	124		Roe 1-E	
00	ourgon otals	127	82	Mike Connell 5-C	
			10.2	Refik Kozic 1-E	
			83	Mike Connell, Peter	
				Jan Van Der Veen 4-0	,
				Refik Kozic 3-C, 1-E	

Year By Year Honors

Most Valuable Player

Most Popular Player

Yea	ar By Year	Yea	r By Year
75	Stewart Scullion	75	Farrukh Quraishi
76	Derek Smethurst	76	Farrukh Quraishi
77	Rodney Marsh	77	Rodney Marsh
78	Rodney Marsh	78	Rodney Marsh
79	Oscar Fabbiani	79	Rodney Marsh
80	Refik Kozic	80	Mike Connell
81	John Gorman	81	Mike Connell
82	Luis Fernando	82	Tatu
83	Gregg Thompson	83	Gregg Thompso

Rowdies Hall of Fame

1983 Inductees John Boyle (1975) Rodney Marsh (1976-'79) Farrukh Quraishi (1975-'80)

Rowdies All-Time Categorical Leaders

Games Played		Minutes Play	ved
Mike Connell	229	Mike Connell	20,749
Wes McLeod	163	Wes McLeod	13,581
Steve Wegerle	119	Steve Wegerle	10,108
John Gorman	111	John Gorman	9,620
Refik Kozic	105	Refik Kozic	9,078
Rodney Marsh	94	Rodney Marsh	8,295
Goals		Assists	
Derek Smethurst	57	Steve Wegerle	61
Rodney Marsh	48	Rodney Marsh	50
Oscar Fabbiani	40	Jan Van Der Veen	36
Luis Fernando	28	Wes McLeod	34
Steve Wegerle	26	Mike Connell	30
Wes McLeod	26	Stewart Scullion	17

Scoring Leaders

	Goals	Assists	Points
Rodney Marsh	48	50	146
Derek Smethurst	57	13	127
Steve Wegerle	26	61	113
Oscar Fabbiani	40	11	91
Wes McLeod	26	34	86
Luis Fernando	28	6	62

Rowdies N.A.S.L. All-Stars

1975	Farrukh Quraishi Stewart Jump John Boyle Stewart Scullion John Sissons Clyde Best Derek Smethurst	Defender Defender Midfielder Forward Midfielder Forward Forward	1st team 2nd team 2nd team 2nd team Honorable mention Honorable mention Honorable mention
1976	Arnold Mausser Tommy Smith Rodney Marsh Stewart Jump Derek Smethurst Stewart Scullion	Goalkeeper Defender Midfielder Defender Forward Forward	1st team 1st team 1st team 2nd team 2nd team 2nd team 2nd team
1977	Derek Smethurst Arsene Auguste Rodney Marsh Steve Wegerle	Forward Defender Midfielder Forward	1st team 2nd team 2nd team 2nd team
1978	Rodney Marsh Arsene Auguste Steve Wegerle	Midfielder Defender Forward	1st team 2nd team 2nd team
1979	Mike Connell John Gorman Oscar Fabbiani Steve Wegerle Rodney Marsh	Defender Defender Forward Forward	1st team 2nd team 2nd team Honorable mention Honorable mention
1980	Mike Connell Steve Wegerle John Gorman	Defender Forward Defender	1st team 2nd team Honorable mention
1981	John Gorman	Defender	1st team
1982	Peter Nogly Mike Connell	Defender Defender	1st team Honorable mention
1983	Gregg Thompson	Defender	Honorable mention

Rowdies All Time Scoring

No	. Name	Yrs.	GP	MP	F	S	G	A	TP
1.	Marsh	4	94	8295	169	459	48	50	146
2.	Smethurst	4	71	6096	39	434	57	13	127
	Wegerle, S.	5	119	10108	85	288	26	61	113
	Fabbiani	3	55	4753	41	186	40	11	91
		7	163						
	McLeod			13581	165	371	26	34	86
	Fernando	3	56	4014	43	175	28	6	62
7.		4	84	7297	134	161	12	36	60
8.		2	42	3646	20	180	17	17	51
9.	Baralic	3	64	5007	110	150	17	16	50
10.	Robb	2	42	3182	112	133	21	7	49
11.	Connell	8	229	20749	441	124	7	30	44
	Tatu	2	43	3520	35	152	19	5	43
	Best	2	38	3265	76	145	15		
								11	41
	Worthington	1	27	2039	45	87	11	16	38
	Roberts	2	53	3868	62	110	12	12	36
	Rojas	1	29	2477	33	61	8	16	32
17.	Moss	1	22	1634	15	86	9	11	29
18.	Anderson, P.	2	39	3239	56	74	8	9	25
	Nogly	2	56	4919	106	100	8	7	23
	Lindsay	3	59	4892	89	105	6	9	21
	Alston	2	19	1395	34	65	8	4	20
			65						
	Van Der Beck	4		4223	107	51	5	10	20
	Kozic	4	105	9078	214	70	7	5	19
	Olivera, W.	2	28	2043	16	34	4	11	19
25.	Babington	1	20	1560	27	62	3	12	18
26.	Gerber	1	21	1615	15	34	4	9	17
27.	Gorman	4	111	9620	88	52	1	13	15
	Karpun	1	13	933	17	34	5	3	13
	Paddon	1	25	2127	23	59	5	3	13
	Anderson, I.	2	38	2938	69	28	4		
								3	11
	Mirandinha	2	20	1146	10	55	3	5	11
	Zequinha	1	24	1480	8	23	4	2	10
33.	Glover	2	33	2702	52	68	1	8	10
34.	Mehmet	1	15	946	11	20	3	3	9
35.	Boyle	1 .	21	1825	60	49	3	3	9
	Radoniic	1	9	576	18	19	2	5	9
	DeBrito	1	28	2106	37	45	2	4	8
	Roe, Peter	3	46	3568	63	41	0	7	7
			75	6200					
	Auguste	5			149	63	3	0	6
	Moore	2	53	4307	117	20	2	2	6
	Fleeting	1	28	2414	24	9	2	1	5
	McGuire	1	25	2072	36	32	2	0	4
43.	Andruszewski	2	30	2442	52	16	1	2	4
	Wit	2	14	455	6	8	0	4	4
	Lund	1	17	1462	22	9	0	4	4
	Hartze	1	6	169	2	7	1	1	3
		1	6		13				
	Oliveira, M.			444		13	1	1	3
	Droege	1	7	552	16	1	1	1	3
	Allardyce	1	11	782	26	5	1	1	3 3 3
	Garber	2	17	788	11	8	1	1	3
51.	Bailey	2	21	1090	13	19	1	1	3
52.	Jump	3	60	5472	61	15	1	1	3
53.	Grnja	1	10	455	3	8	0	3	3
54	Cantillo	1	21	1745	43	32	0	3	3
55	Myernick	1	25	2214	27	7	0	3	
		1	4		3	8			3
	Lacevic			167			1	0	2
	MacWilliams	1	6	194	1	4	1	0	2
	Bonvallet	1	11	521	12	5	0	2	2
59.	Perez	2	20	1052	17	29	0	2	2 2 2 2
	Pringle	3	37	3157	52	11	1	0	2
	DuBose	5	76	6848	1	0	0	2	2
	Sweetzer	1	5	335	9	1	Ö	1	1
	Ivanchukov	2	10	767	7	3	0	1	1
	Pesa	1	11	568	15	20	0	1	1
	Kinsella	1	16	700	6	7	0	1	1
	Boric	2	14	1181	0	0	0	1	1
	Keelan	1	18	1656	0	0	0	1	1
68.	Thompson	1	30	2757	60	14	0	1	1

Individual Records

General

Minutes Played

Most minutes, season: 2947, Mike Connell 82 Most minutes, career: 20749, Mike Connell 75, 77-83

Games Played

Most games played, season: 32, Mike Connell 80-82, Peter Nogly

82, Refik Kozic 80-81, Perry Van Der Beck 80 Most games played, career: 229, Mike Connell 75, 77-83

Most games started, season: 32, Mike Connell 80-82, Peter Nogly 82, Refik Kozic 80-81, Perry Van Der Beck 80
Most games started, career: 227, Mike Connell 75, 77-83

Most games substituted, season: 13, Farrukh Quraishi 79

Most games substituted, career: 28, Joe Fink 76-78

Offensive

Goals

Most goals, one half: 3, Oscar Fabbiani vs. California 7/11/79; at Edmonton 6/21/79

Most goals, game: 5, Oscar Fabbiani vs. California 7/1/79 Most goals, season: 25, Oscar Fabbiani 79 Most goals, career: 57, Derek Smethurst 75-78

Most consecutive games scoring a goal: 8, Derek Smethurst 75

Earliest goal: :54, Pedro DeBrito at Chicago 8/4/82

Latest goal (regulation time): 89:49, Oscar Fabbaiani vs. Washington 6/9/79

Latest goal (overtime): 104:48, Manny Rojas vs. Team America 7/13/83

Shortest time to score two goals: 1:04, Wes McLeod vs. Toronto

Shortest time to score three goals: 20:20, Oscar Fabbiani at Edmonton 6/29/79

Shortest time to score four goals: 37:38, Oscar Fabbiani at Edmonton 6/29/79

Most game winning goals, season: 9, Rodney Marsh 78 Most game winning goals, career: 20, Rodney Marsh 76-79

Most times scoring first goal in game, season: 11, Oscar Fabbiani 79 Most times scoring first goal in game, career: 17, Rodney Marsh 76-79

Most games scoring one or more goals, season: 15, Derek Smethurst

Most games scoring one or more goals, career: 32, Rodney Marsh

Most games scoring two or more goals, season: 7, Derek Smethurst 77

Most games scoring two or more goals, career: 14, Derek Smethurst 75-78

Most games scoring three or more goals, season: 3, Derek Smethurst 76; Oscar Fabbiani 79

Most games scoring three or more goals, career: 4, Derek Smethurst 75-78

Most games scoring four or more goals, season: 2, Oscar Fabbiani 79 Most overtime goals, season: 3, Derek Smethurst 76
Most overtime goals, career: 4, Derek Smethurst 75-78

Assists

Most assists, one half: 3, Steve Wegerle vs. Toronto 4/14/79; Jan Van Der Veen vs. San Jose 7/9/80

Most assists, game: 3, Lenny Glover vs. New York 6/6/76; Steve Wegerle vs. San Diego 5/17/78; Rodney Marsh at Chicago 6/18/78; Steve Wegerle vs. Toronto 4/14/79; vs. California 7/11/79, vs. Detroit 7/28/79; Jan Van Der Veen vs. San Jose 7/9/80

Most assists, season: 21, Steve Wegerle 79 Most assists, career: 61, Steve Wegerle 77-81

Most consecutive games with an assist: 8, Stewart Scullion 75

Scoring Points

Most scoring points, one half: 6 (3 goals), Oscar Fabbiani vs. California 7/11/79, vs. Edmonton 6/21/79

Most scoring points, game: 10 (5 goals), Oscar Fabbiani vs. California 7/11/79

Most scoring points, season: 58 (25 goals/8 assists), Oscar Fabbiani

Most scoring points, career: 146, Rodney Marsh 76-79

Penalty Kicks

Most penalty kicks, game: 2, Rodney Marsh vs. Ft. Lauderdale 6/17/78

Most penalty kicks, season: 6, Rodney Marsh 78

Most penalty kicks, career: 13, Rodney Marsh 76-79
Most penalty kicks, missed: 1, Derek Smethurst 76; Rodney Marsh
79; Frank Worthington 81; Ian Anderson 81; Luis Fernando 82;
Njego Pesa 82; Zequinha 82, Peter Nogly 83, Manny Rojas 83, Peter Baralic 83.

Shots

Most shots, half: 9, Derek Smethurst vs. San Antonio 6/12/76 Most shots, game: 12, Derek Smethurst vs. San Antonio 6/12/76; Clyde Best vs. Boston 5/14/75; Derek Smethurst vs. St. Louis 7/30/77

Most shots, season: 144, Derek Smethurst 75 Most shots, career: 459, Rodney Marsh 76-79

Defensive

Saves - Shutouts - Goals Against

Most saves, half: 13, Paul Hammond at St. Louis 8/5/77

Most saves, game: 18, Arnold Mausser at Washington 5/2/76; Paul Hammond vs. New York 6/19/77.

Most saves, season: 200, Arnold Mausser 76 Most saves, career: 418, Winston DuBose 77-81

Fewest saves, game: 0, Nicky Johns vs. Houston 6/10/78; Zeljko Bilecki at Atlanta 5/5/79

Most shutouts, season: 6, Arnold Mausser 76

Most shutouts, career: 11, Winston DuBose 77-81

Most consecutive shutouts, season: 2, Arnold Mausser 76; Paul Hammond 77; Winston DuBose 78, 80; Kevin Keelan 81

Most consecutive shutout minutes, season: 310:59, Paul Hammond

Best goals against average: 1.19, Arnold Mausser 76 Fewest goals allowed, season: 19, Winston DuBose 78 Most goals allowed, season: 58, Jurgen Stars 83

Fouls

Most fours, half: 5, John Boyle vs. Miami 7/23/75 Most fouls, game: 7, John Boyle vs. Philadelphia 7/19/75; David Robb vs. New York 4/30/78; Gregg Thompson at Toronto 5/11/83

Most fouls, season: 77, Mike Connell 83 Most fouls, career: 441, Mike Connell 75, 77-83

Cautions - Ejections

Most ejections, season: 1, held by many players Most ejections, career: 2, Mark Lindsay 75-77 Most cautions, season: 5, Rodney Marsh 76-77; Refik Kozic 80; Luis

Fernando 81; Terry Moore 81; Mike Connell 82 Most cautions, career: 23, Mike Connell 75, 77-83

Team Records General

Most games won, season: 19 - (79-80)

Highest winning percentage, season: .750 (18-6) 76 Fewest games won, season: 7 (83)

Lowest winning percentage, season: .233 (7-23) 83 Most consecutive games won, season: 7 - (75) Most consecutive games lost, season: 6 - (83)

Most overtime games, season: 5 - (79,83) Most overtime games won, season: 3 - (76) Most overtime games lost, season: 3 - (79,83) Most tiebreakers, season: 3 - (80,82)

Most tiebreakers won, season: 2 - (77,80,81)

Most tiebreakers lost, season: 2 - (82)

Youngest Rowdies to appear in a game: Sandje Ivanchukov, 18 -(78), Jim Easton 18 - (83) Oldest Rowdie to appear in a game: Eddie Firmani, 41 - (75)

Offensive

Goals

Most goals scored, half: 6, vs. Toronto 4/14/79
Most goals scored, game: 7, vs. Hartford 7/30/76; vs. Toronto 4/14/79

Most goals scored, season: 67 - (79) Fewest goals scored, season: 43 - (82) Highest goals per game average: 2.42 - (76)

Lowest goals per game average: 1.60 (83)
Highest goal total (both teams), game: 11, at Toronto (9) - Tampa

Bay (2) 8/22/82

Highest goal total (both teams), season: 135 - (83) Largest margin of victory: 7, at Hartford (7-0) 7/30/76

Most games scoring, season: 28 - (81)

Most consecutive games scoring, season: 18 - (76) Most games held scoreless, season: 10 - (82)

Most consecutive minutes held scoreless: 283:01 - (82)

Fewest games held scoreless, season: 2 - (76) Most games scoring two or more goals, season: 20 - (78)

Most games scoring three or more goals, season: 12 - (77) Most games scoring four or more goals, season: 8 - (77) Most games scoring five or more goals, season: 3 - (76,79)
Shortest time to score two goals: 27, vs. Baltimore 6/28/75
Shortest time to score three goals: 3:34, vs. Toronto 4/14/79
Shortest time to score four goals: 5:01, vs. Toronto 4/14/79
Most goals, two consecutive games: 11 - (76)

Most goals, three consecutive games: 15 - (76)
Most goals, four consecutive games: 17 - (75 - 76)
Most goals, five consecutive games: 21 - (76)
Most own goals, season: 2 - (82)

Assists

Most assists, half: 6, vs. California 7/11/79; vs. Toronto 4/14/79; vs. Atlanta 8/12/81

Most assists, game: 12 vs. California 7/11/79

Most assists, season: 93 - (79)

Scoring Points

Most scoring points, half: 17, vs. Toronto 4/14/79 Most scoring points, game: 24, vs. California 7/11/79 Most scoring points, season: 221 - (79)

Most scoring points by opponents: 290 - (83)

Penalty Kicks

Most penalty kicks, game: 2, vs. Ft. Lauderdale 6/17/78; vs. Jacksonville, 7/22/81

Most penalty kicks by both teams, game: 2, held by many teams Most penalty kicks, season: 9 - (75) Most penalty kicks by opponents, season: 6 - (79,82)

Most penalty kicks converted, game: 2, vs. Ft. Lauderdale 6/17/78 Most penalty kicks converted, season: 7 - (75)

Most penalty kicks missed, season: 3 - (82,83)

Shots

Most shots, game: 37, vs. San Antonio 6/12/76

Most shots both teams, game: 55, (Hawaii 24 vs. Tampa Bay 31) 7/22/77

Most shots, season; 602 - (78)

Most shots both teams, season: 1148 - (82)
Fewest shots, game: 2, at Rochester 8/11/76
Fewest shots both teams, game: 18, (Tampa Bay 8, Tulsa 10) 3/28/81

Fewest shots both teams, season: 978 - (78)

Corner Kicks

Most corner kicks, game: 18, vs. Washington 5/2/76 Most corner kicks, season: 216 - (82)

Defensive

Goals

Most goals allowed, half: 6, at San Diego 8/12/83

Most goals allowed, game: 9, at Toronto 8/22/82, at San Diego 8/12/83

Most goals allowed, season: 87 - (83)

Highest average goals allowed per season: 2.90 - (83)

Fewest goals allowed, season: 27 - (75)

Lowest average goals allowed per season: 1.23 - (75)

Most games holding opposition scoreless, season: 6 - (76,78) Most consecutive games holding opposition scoreless, season: 2 -(75, 78, 80, 81, 82)
Most consecutive minutes holding opposition scoreless, season:

310:59 - (77)

Most games holding opposition to one goal or less: 17 - (78, 80) Most consecutive games holding opposition to one goal or less: 9 -

Most games holding opposition to two goals or less: 26 - (79,80) Most consecutive games holding opposition to two goals or less: 16 -(75)

Penalty Kicks

Most penalty kicks against, game: 2, at memphis 3/31/79; vs. Portland 5/15/82; at San Diego 7/10/82

Most penalty kicks converted by, game: 2, at San Diego 7/10/82

Most penalty kicks against, season: 7 - (82)

Most penalty kicks converted against, season: 5 - (79,82)

Fouls

Most fouls, half: 16, at Vancouver 6/1/78; at Ft. Lauderdale 4/28/79; at Los Angeles 6/10/81; at Toronto 5/11/83; vs. Team America 7/13/83

Most fouls, game: 30, at Vancouver 6/1/78

Most fouls, season: 506 - (81)

Most fouls both teams, game: 57 (Tampa Bay 26, Chicago 31) 7/6/80

Most fouls both teams, season: 1060 - (83)

Cautions - Ejections

Most cautions, game: 5, at New York 8/28/83

Most cautions, season: 41 - (82)
Most cautions both teams, game: 7, vs. Chicago 4/16/77; vs. Philadelphia 4/21/79; at Chicago 7/6/80

Most cautions both teams, season: 82 - (80)

Most ejections, game: 2, vs. Las Vegas 7/9/77

Most ejections, season: 5 - (81)

Most ejections, both teams, game: 4, vs. Las Vegas 7/9/77 Most ejections both teams, season: 9 - (75,77)

Playoff Records

Individual

Most points, playoff season: 10, Wes McLeod, Oscar Fabbiani 80 (4

Most goals, playoff season: 5, Wes McLeod 80 (4 games)

Most assists, playoff season: 4, Steve Wegerle, Oscar Fabbiani 80 (4

Most shots, playoff game: 9, Frank Worthington vs. Vancouver 8/23/81

Goalkeeper

Most goals allowed, playoff season: 11, Kevin Keelan 81 (5 games) Best goals against average, playoff season: 0.00, Paul Hammond 75 (3 games)

Fewest goals allowed playoff season, 0, Paul Hammond 75 (3 games) Most shutouts, playoff season: 3, Paul Hammond 75, Winston DuBose 80

Most consecutive shutout playoff minutes: 270, Paul Hammond 75 (3 games)

Most saves, playoff game: 14, Arnold Mausser vs. New York 8/20/76

Fewest saves, playoff game: 2, Zeljko Bilecki vs. Detroit 8/5/79; Winston DuBose vs. San Diego 9/7/80; Kevin Keelan at New York 9/9/81

Most saves, playoff game without allowing a goal: 12, Paul Hammond vs. Portland 8/24/75 in San Jose

Team

Most goals scored, playoff season: 15, (4 games) 80 Fewest goals scored, playoff season: 0, (1 game) 77 Highest goals per game average, playoffs: 3.75 (4 games) 80

Most goals, playoff game: 6, vs. San Diego 9/7/80

Most goals against, playoff: 6, at San Diego 9/4/80; vs. New York 9/2/81

Most shots, playoff game: 30, vs. New York 9/2/81

Attendance Records

Largest attendance, regular season game, 70,042, at New York 8/8/79

Largest attendance, home regular season game: 56,389, vs. California 7/4/80

Largest attendance, playoff game: 74,901, at New York 8/27/78 Largest attendance, home playoff game: 38,166, vs. San Diego

Lowest attendance, regular season: 5,281, vs. Denver 5/28/75 Lowest attendance, playoff game: 16,111, vs. Toronto 8/13/75

Lowest attendance, road game: 981, vs. Boston (at Pawtuckett, RI) 8/1/76

Largest attendance, international exhibition: 41,611 vs. Zenit Leningrad 3/5/77

Largest total attendance, season: 710,204 (32 games) 80

Largest regular season home attendance: 456,512 (16 games) 80

Largest home average attendance: 28,532, 80

Largest total attendance, home and away, playoffs: 854,527, (38 games), 79

Largest total average attendance: 22,193, 80

Do You Remember The Last Time The Rowdies . . .

Notched a perfect home slate?

1976, with a 12-0 home record.

Hit .500 on the road?

That same year ('76) with a 6-6 away record.

Won their division?

1980, when Tampa Bay finished 19-13 to take the American Eastern title.

Made the playoffs?

1981, when they met the Cosmos in a best of three series.

Played in an outdoor championship game?

The Rowdies' last trip to Soccer Bowl was in 1979 when the Rowdies lost 2-1 to Vancouver in New York.

Won the league title?

That one's easy. 1975, when the Rowdies beat Portland 2-0 to win the very first Soccer Bowl.

Lost a season opener?

In 1981, when the Tulsa Roughnecks defeated the Rowdies 2-0 in Tampa Stadium.

Won seven games in a row?

In 1975, the Rowdies set a record that stands today by winning seven consecutive games.

Lost six in a row?

Last year the Rowdies set one of their less than positive records by losing six consecutive games. Boo . . . hiss!

Had the league's leading scorer?

1979, when Oscar Fabbiani won the title with 25 goals and 8 assists.

Scored a hat trick?

In 1981, when Frank Worthington put away three goals against San Jose in Tampa Stadium on 7/8/81.

Scored five goals in a game?

1981, when the Rowdies beat California 5-1 on 7/15 in Anaheim.

Beat an opponent by a margin of five goals or more?

1981, when the Rowdies hammered Atlanta 6-0 on 8/12 in Tampa Stadium. The Rowdies' largest margin of victory was a 7-0 win in Hartford on 7/30/76.

Had the same thing happen to them?

Last year when the Strikers beat the Rowdies 5-0 in Ft. Lauderdale. The worst beating the Rowdies have ever taken was a 9-1 thrashing by San Diego last year on 8/12 in San Diego.

Shut out their opponent?

Last year, when Jurgen Stars and the Rowdies shut out San Diego in Tampa Stadium on 6/15.

Held opponents scoreless in consecutive games?

In 1981, when they blanked Montreal at home on 6/13 and the Blizzard in Toronto on 6/17.

Shut out their opponents more than five times in a season? 1976, when Arnie Mausser notched six shutouts.

Blanked their opponent in a shootout?

1981, when Cat Keelan blocked four consecutive Striker shootout shots, winning the game 1-0 on 5/6.

Played in a shootout?

1982, when they beat the Sounders 4-3 in Seattle on 7/17.

Had a player ejected from a game?

1983, when Refik Kozic was handed a red card for handling the referee in Toronto on 5/11.

Had two players ejected in one game?

1977, when Mark Lindsay and Derek Smethurst were both ejected for a bench clearing brawl as the Rowdies and Quicksilvers did battle in Tampa Stadium on 7/9/77.

Broke the 50,000 mark in attendance at Tampa Stadium?

1980, when 56,389 Fannies watched the July 4th game.

Had a player drop his drawers in Tampa Stadium?

1978, when Rodney Marsh gave female Fannies a thrill with a flash of his fannie on 3/24.

How They Joined The Rowdies

Tom Boric — Originally acquired in Calgary dispersal draft in fall of '81. Released at the end of the '83 outdoor season. Re-signed by Marsh in '84 preseason.

Mike Connell — Signed as a free agent 2-5-75. His previous club – Johannesburg Rangers in South Africa. Acquired by Firmani.

Refik Kozic — Originally joined Rowdies in 1980 under Jago. Was released at the end of the '83 outdoor season and reacquired after an indoor season with New York on 4-12-84.

Stuart Lee — Signed as a free agent on 5-10-84, after completing a season with the MISL Los Angeles Lazers. Acquired by Marsh.

Arnie Mausser — Played for the Rowdies in 1976. Traded to Vancouver (NASL). Re-signed as a free agent 1-6-83. Previous club – Jacksonville (NASL). Reacquired by Miller.

Wes McLeod — Signed as a free agent 1-10-77. Previous club - Vancouver-Italia (Semi-Pro). Acquired by Firmani.

Glenn Myernick — Picked up in the dispersal draft of Portland. Signed 11-16-82. Acquired by Miller.

Dave Power — Signed as a free agent 3-27-84. Previous club - Carolina Lightnin' (ASL). Acquired by Marsh.

Neill Roberts — Originally purchased from Atlanta (NASL) in 1980 by Jago. Traded to Edmonton in 1982. Repurchased from Toronto Blizzard (NASL) 11-15-83. Reacquired by Marsh.

Peter Roe Signed as a free agent 5-8-81. Previous club - Vancouver Whitecaps (NASL). Acquired by Jago.

Tatu — Played on loan from Sao Paulo of Brazil from 5-25-82 through '82 season. Purchased 1-28-83. Acquired by Jago.

Gregg Thompson — First round draft pick for '83 draft from Indiana University. Signed 1-27-83. Acquired by Miller.

Tony Towers — Purchased from MISL Tacoma Stars on May 1, 1984. Acquired by Marsh.

Perry Van Der Beck — First high school player ever drafted by NASL. Selected from Aquinas High School in 1978 draft. Signed amateur 5-4-78, pro 5-14-81. Acquired by Jago.

Roy Wegerle — Number one draft pick from University of South Florida for 1984 draft. Signed 12-20-83. Acquired by Marsh.

Steve Wegerle — Originally signed with Rowdies in 1977 under Firmani. Traded to Los Angeles/New York (NASL) in 1981. Purchased from Ft. Lauderdale Strikers (NASL) 11-25-83. Reacquired by Marsh.

Rowdie Birthdays

Month/Player	Birth Date	Age at 1984 Birthday
February		
Tatu	2- 1-62	22
Stuart Lee	2-28-54	30
Arnie Mausser	2-11-53	31
March		
Dave Power	3- 5-54	30
Roy Wegerle	3-19-64	20
Neill Roberts	3-30-54	30
April		
Tony Towers	4-13-52	32
May		
Tommy Boric	5-11-61	23
Steve Wegerle	5-15-53	31
June		
Mark Karpun	6-12-63	21
August		
Gregg Thompson	8- 4-60	24
September		
Peter Roe	9-23-55	29
October		
Rodney Marsh	10-11-44	40
Wes McLeod	10-14-57	27
November		
Mike Connell	11- 1-56	28
Perry Van Der Beck	11- 5-59	25
December		
Refik Kozic	12-25-51	33
Glenn Myernick	12-29-54	30

1984 NASL Alignment

Eastern Division

Chicago Sting New York Cosmos Tampa Bay Rowdies Toronto Blizzard

Western Division

Golden Bay Earthquakes Minnesota Strikers San Diego Sockers Tulsa Roughnecks Vancouver Whitecaps

Each team will play all other teams in the league three times to complete a 24-game regular season schedule.

1984 NASL Standing Points System

Each team will be awarded six points for a win in regulation and overtime toward its NASL season standings. A team winning in the Shootout will receive four points. No points will be given for a loss. Winners and losers will receive one point in the standings for each goal scored during the regulation 90 minutes with a maximum of three such bonus points awarded per team per game. No bonus points will be awarded for goals scored in overtime or the Shootout.

Teams winning in regulation or overtime who score three or more goals in regulation time will receive the maximum nine points in the league standings. Losing teams can get no more than three points (for three or more goals) in the standings.

Playoff Structure

1984 Playoff Dates

September 10-September 23 September 24-October 7 Semi-Finals Soccer Bowl Championship

Series

Four teams will qualify for the playoffs—the two division champions and the next two teams with the most points, regardless of division. The division champions will retain the home-field advantage throughout the playoffs except when they play each other, in which case the division champion with the most points during regular season play will have home field advantage. Both the semi-final and Soccer Bowl Championship Series rounds will be best-of-three. The teams will be seeded in the semi-final round in the following manner:

Semi-Final Round Rankings

- 1. Division champion with the most points
- 2. Division champion with the 2nd most points
- Wild Card with the most points
- 4. Wild Card with the 2nd most points

Semi-Final Round Pairings

1 vs. 4

2 vs. 3

Formula for Breaking Standing Ties for Playoff Positions

A seven-step procedure is used to determine the order of finish in regular season play if there are any ties that exist in the point totals as described above.

- a. Greatest number of points accrued by results only (i.e., no bonus points)
- b. The greater goal difference (goals for minus goals against)
 - c. The most outright wins (i.e., no overtime or shootout wins)
- d. The greater number of goals scored
- e. Procedures a through c applied to road games only
- f. Procedures a through c applied to home games only
- g. Coin toss

NASL Tiebreaker Procedure/The Shootout

NASL games which are tied at the end of regulation play will be extended by 15 minutes of "sudden death" overtime (two $7\frac{1}{2}$ -minute periods). A flip of the coin will decide which team will kick off. The first team to score a goal wins the game.

If the game remains tied at the end of the second overtime period, the outcome will be decided by The Shootout, which involves players on each team challenging the opposing goalkeeper in a one-on-one competition.

Each team will take five chances in alternate order with the visiting team kicking first. The shooters will start with the ball on the 35-yard line and must take their shot within five seconds. Goalkeepers have no movement restrictions within the five-second period in accordance with normal rules of play. However, he cannot touch the ball with his hands outside the penalty area. Should he do so, a penalty kick will be awarded to the shooter. A penalty kick would also be awarded should the referee determine that he has fouled the shooter.

The team with the most goals at the end of the five kicks or the team that has achieved an insurmountable advantage, such as scoring on its first three kicks while their opponents miss their first three, will be declared the winner.

If the teams remain tied after the prescribed five attempts, they shall continue to take alternate kicks until one has scored more than the other after an equal number of attempts. Only players in the game at the end of the overtime period shall be eligible to take such kicks. Goalkeepers shall not take such kicks. No player may take a second kick until all other eligible members of his team have done so. For the second and any other subsequent rounds, the teams may revise the order of shooters.

1984 NASL Outdoor Schedule

Game		Date	Opponents	Time
1	Saturday	May 5	Minnesota at Tampa Bay	8:00 PM
2	Saturday	May 12	Chicago at Minnesota	7:30 PM
3			San Diego at Vancouver	7:30 PM
4	Sunday	May 13	Tulsa at Toronto	3:00 PM
5	and the state of		Tampa Bay at New York	3:00 PM
6	Friday	May 18	Vancouver at Tampa Bay	8:00 PM
7	Saturday	May 19	Minnesota at Chicago (C)	1:30 PM
8	sola Binkers		Toronto at Tulsa	8:00 PM
9			San Diego at Golden Bay	8:00 PM
10	Sunday	May 20	Vancouver at New York	3:00 PM
11	Wednesday	May 23	Golden Bay at Vancouver	7:30 PM
12	Friday	May 25	Tulsa at Chicago (C)	8:00 PM
13	Saturday	May 26	New York at Tampa Bay	8:00 PM
14	cataraay	may 20	Minnesota at San Diego	7:00 PN
15	Sunday	May 27	Chicago at Golden Bay	4:00 PN
16	Monday	May 28	Tampa Bay at Minnesota	7:00 PN
17	Friday	June 1	Chicago at Tampa Bay	8:00 PN
18	Sunday	June 3	Tampa Bay at Chicago (W)	1:30 PN
19	Ouriday	ourie o	Minnesota at Toronto	3:00 PN
20			Golden Bay at San Diego	7:00 PN
21			Tulsa at Vancouver	
22	Friday	June 8		7:30 PN
23	Saturday	June 9	Golden Bay at Minnesota	7:30 PN
24			Tampa Bay at Tulsa	8:00 PN
	Sunday	June 10	San Diego at Toronto	3:00 PN
25	\\/	1 40	Chicago at New York	3:00 PM
26	Wednesday	June 13	San Diego at Chicago (C)	8:00 PM
27	Filder	1 45	New York at Golden Bay	8:00 PM
28	Friday	June 15	Vancouver at Tulsa	8:00 PM
29	Saturday	June 16	San Diego at Minnesota	7:00 PN
30	Sunday	June 17	Tulsa at Chicago (C)	1:30 PM
31			Toronto at New York	3:00 PM
32	Friday	June 22	New York at Chicago (C)	8:00 PM
33			Toronto at Tampa Bay	8:00 PM
34			Golden Bay at Tulsa	8:00 PM
35	ma-fire racid	Carbba s	Vancouver at San Diego	7:00 PM
36	Sunday	June 24	Tulsa at New York	3:00 PM
37			Chicago at Toronto	6:30 PM
38			Minnesota at Vancouver	7:30 PM
39	Wednesday	June 27	New York at Toronto	8:00 PM
40			Tulsa at San Diego	7:00 PM
41			Chicago at Vancouver	7:30 PM
42	Saturday	June 30	New York at Minnesota	7:30 PM
43			San Diego at Tulsa	8:00 PM
44			Tampa Bay at Golden Bay	8:00 PM
45	Sunday	July 1	Vancouver at Toronto	6:30 PM
46	Wednesday	July 4	Toronto at Chicago (W)	1:30 PM
47			Golden Bay at Tampa Bay	7:00 PM
48	Sunday	July 8	Tampa Bay at Toronto	6:30 PM
49			Tulsa at Golden Bay	4:00 PM
50			New York at Vancouver	7:30 PM
51	Wednesday	July 11	Chicago at Minnesota	7:30 PM
52			Tampa Bay at New York	9:00 PM
53			Vancouver at San Diego	7:00 PM
54			Toronto at Golden Bay	8:00 PM

Game	Day	Date	Opponents	Time
55	Saturday	July 14	New York at Tulsa	7:30 PM
56			Tampa Bay at San Diego	7:00 PM
57			Minnesota at Golden Bay	8:00 PM
58	Sunday	July 15	Toronto at Vancouver	7:30 PM
59	Wednesday	July 18	Vancouver at Toronto	8:00 PM
60			Minnesota at Tampa Bay	8:00 PM
61	· Hebri		Chicago at San Diego	7:00 PM
62	Saturday	July 21	Tulsa at Tampa Bay	8:00 PM
63			Vancouver at Minnesota	7:00 PM
64			Golden Bay at Chicago (C)	8:00 PM
65			Toronto at San Diego	7:00 PM
66	Wednesday	July 25	San Diego at New York	9:00 PM
67	7 Glon		Tulsa at Golden Bay	8:00 PM
68	Saturday	July 28	San Diego at Tampa Bay	8:00 PM
69	Davis		Minnesota at Tulsa	8:00 PM
70	Sunday	July 29	Golden Bay at New York	7:00 PM
71	Friday	August 3	San Diego at Minnesota	7:30 PM
72	Saturday	August 4	New York at Chicago (C)	8:00 PM
73	Wednesday		Golden Bay at Chicago (C)	8:00 PM
74	Friday	August 10		7:30 PM
75	Sunday	August 12		1:00 PM
76			Golden Bay at Toronto	6:30 PM
77			Chicago at Vancouver	9:00 PM
78	Wednesday	August 15	San Diego at New York	9:00 PM
79	5somat		Tampa Bay at Vancouver	7:30 PM
80	Thursday	August 16	Chicago at Tulsa	8:00 PM
81	Friday	August 17	Toronto at Minnesota	7:30 PM
82	Saturday	August 18	Tulsa at Tampa Bay	8:00 PM
83			Vancouver at Golden Bay	8:00 PM
84	Sunday	August 19		6:30 PM
85	6. constations	ages Gerrasia	Minnesota at New York	7:00 PM
86	Wednesday	August 22	Tulsa at Minnesota	7:30 PM
87			Toronto at Chicago (C)	8:00 PM
88	0-4		Golden Bay at Vancouver	7:30 PM
89	Saturday	August 25	Minnesota at Tulsa	8:00 PM
90			New York at San Diego	7:00 PM
91 92	Conde	1	Toronto at Golden Bay	8:00 PM
93	Sunday	August 26	Tampa Bay at Vancouver	7:30 PM
93	Wednesday	August 29	Vancouver at New York	8:00 PM
95			Golden Bay at Tampa Bay	8:00 PM
96	Thursday	A 00	Chicago at San Diego	7:00 PM
97	Thursday Saturday	August 30	Toronto at Tulsa	8:00 PM
98	Saturday	Sept. 1	Golden Bay at Minnesota	7:30 PM
99	Manday	C	Tulsa at San Diego	7:00 PM
100	Monday	Sept. 3	Vancouver at Chicago (W)	1:30 PM
101			Minnesota at Toronto	6:30 PM
102	Wednesday	Cont F	New York at Golden Bay	4:00 PM
103	,	Sept. 5	Toronto at New York	9:00 PM
103	Thursday	Sept. 6	Vancouver at Tulsa	8:00 PM
104	Friday Saturday	Sept. 7		8:00 PM
106	Saturday	Sept. 8		8:00 PM
106			Minnesota at Vancouver	7:30 PM
107	Sunday	Sont 0		8:00 PM
100	ounday	Sept. 9	Tampa Bay at Toronto	6:30 PM

C—Comiskey Park W—Wrigley Field

Game Officials, 1984

Premier Referees (7)

Un	iform	#	Nan	ne

1	Gordon	Arrowsmith,	Scarborough,	Ontario
---	--------	-------------	--------------	---------

- Gino D'Ippolito, Yonkers, NY
- Robert Evans, Dallas, TX 3
 - Toros Kibritjian, Monterey Park, CA 4
 - 5 Dante Maglio, Burnaby, BC
 - William Maxwell, Geneseo, NY 6
 - David Socha, Ludlow, MA

Referees (26)

7

- 10 Majid Abotalebi, Los Alamitos, CA
- Richard Barnes, Seattle, WA 11
- Edward Bellion, Grapevine, TX Angelo Bratsis, Holbrook, MA 12
- 13
- Gus Constantine, Mamaroneck, NY 15
- Dilvo DiPlacido, Framingham, MA 16
 - Tony Evangelista, Woodbridge, Ontario 17
- 18 Guy Fraiture, Potomac, MD
 - Feliks Fuksman, New York, NY 19
 - Peter H. Johnson, Alexandria, VA 20
 - 22 Howard Krollfeifer, La Jolla, CA
 - 23 Vincent Mauro, Arlington, MA
- Robert Morgan, San Diego, CA 24
- Manuel Ortiz, Garland, TX 26
- David Roach, North Vancouver, BC 27
- Heinz Wolmerath, Westminster, CA 28
- Robert Allen, Vancouver, BC 29
- William Bouwmeester, Chatham, Ontario 31
- Ben Fusco, Roxboro, Quebec 33
- Robert Heilmann, Brandon, FL 35
- Alfred Kleinaitis, Willow Springs, IL 36
- Jack Sander, Miami, FL 38
- Derek Smith, King, Ontario 40
- Brian Summersby, West Hill, Ontario 41
- Gary Shugarts, Seattle, WA 57
- Ulrich Strom, Hyattsville, MD 59

Supplementary Referees (7)

- Jan Berghout, Mercer Island, WA 34
 - William Scofield, Siloam Springs, AR 56
- 72 Philip Bryan, Troy, MI
- Terrance Campbell, Shaker Heights, OH 73
- Helder Dias, New Bedford, MA 77
- 80 Neil West, Everett, WA
- Julio Salas, King of Prussia, PA 83

Senior Linesman (21)

Cilioi	Lilicolliali (21)	
32	Donald Buslinger, Miami, FL	
43	Jozsef Michna, Hollywood, FL	
45	John Pozadzides, Garland, TX	
46	Jose Reis, Brooklyn, NY	
50	Janusz Rutkowski, Chicago, IL	
54	Heinrich Schmid, St. Louis, MO	
55	Robert Singer, Las Vegas, NV	
58	Rod Smithson, Grand Rapids, MI	
62	Willy van Dooijeweert, Arden Hills, MN	
63	Arturo Angeles, Arcadia, CA	
65	Christopher Bayley, Daytona Beach, FL	
67	Glen Blue, Toms River, NJ	
70	Rob Brown, Coquitlam, BC	
71	David Brummitt, Langley, BC	
74	Ivan Chabada, West Vancouver, BC	
75	James Cooper, Decatur, GA	
76	Jose Cortez, Chicago, IL	
78	David Missell, Rochester, NY	
82	Glenn Docherty, Vancouver, BC	
96	Luis Macias, Los Angeles, CA	
97	William Mansmann, Lawrenceville, NJ	

Linesmen (13)

25	Jonathan Young, Renton, WA
30	Anatol Popovich, Rohnert Park, CA
42	Adrian Humphries, Claremont, CA
48	John Rick, Decatur, GA
51	Paul Nikol, Windsor, CA
52	Michael Saunders, Little Neck, NY
66	Francois Bernard, St. Jean-Sur-Richelieu, Quebec
79	Peter de Jong, Dollard des Ormeaux, Quebec
81	Peter Terrell, Naperville, IL
85	Luigi Melino, Toronto, Ontario
86	William Gardner, Cote St. Luc, Quebec
87	Juan Gonzalez, Fullerton, CA
93	H. Colby Jones, Dallas, TX

League Directory

NORTH AMERICAN SOCCER LEAGUE

1133 Avenue of the Americas, Suite 3500 New York, New York 10036 Telephone: (212) 575-0066 Cable: Prosoccer New York Telex: 12-6705

President & Chief Executive Officer Howard J. Samuels			
General CounselMark L. Bienstock			
Legal SecretaryLaura Minor			
Executive Director, League OperationsTed Howard			
Assistant Director, Home Phone Number(914) 967-9229			
Operations/Public RelationsTom Madaras			
Home Phone Number(201) 232-1189			
Director of Public RelationsJim Henderson			
Home Phone Number(201) 481-4009			
Vice President, FinanceAllan Collings			
Vice President, Marketing Ed Tazzia			
Director of Community Relations Howie Charbonneau			
Licensing Manager,			
NASL Marketing, IncPatricia Forenza			
Director of Officials Harry Baldwin			



CHICAGO STING

333 N. Michigan Ave. Chicago, IL 60601

PR Director Connie Kowal (312) 680-9464(H) Division Eastern Colors Black & Yellow Stadium Comiskey Park
Wrigley Field/grass Capacity

All Time Record — Regular Season 8-7 Chicago; Playoffs 1-0 Tampa Bay

1975: 0-3 (L) Chicago (Hill 2, Alon)

1976: 2-1 (W) Tampa Bay (Marsh, Smethurst); Chicago (Rys)

1-0 (W) Tampa Bay (Smethurst)

1977: 4-0 (W) Tampa Bay (Smethurst 2, Alston 2)
3-4 (L) Tampa Bay (Smethurst 2, Alston); Chicago (Morgan 2, Jennings, Kelly)

1978: 5-4 (W) Tampa Bay (Paddon 2, Anderson, Wegerle, Marsh); Chicago (Granitza 2, Meskovic, Ingram)
2-3 (L) Tampa Bay (Auguste, Paddon); Chicago (Advocaat, Granitza,

Steffenhagen)

1979: 2-1 (W) Tampa Bay (Fabbiani 2); Chicago (Advocaat)

1980: 1-2 (L) Tampa Bay (Roberts); Chicago (Spalding, Kristensen)
2-1 (W) Tampa Bay (Roberts, Fabbiani); Chicago (Kristensen)

1981: 1-3 (L) Tampa Bay (Wegerle); Chicago (Fajkus, Peter, Granitza)

1982: 1-2 (SOL) Tampa Bay (Babington); Chicago (Granitza, SO)
1-3 (L) Tampa Bay (DeBrito); Chicago (Granitza, Hahn,
Steffenhagen)

1983: 1-4 (L) Tampa Bay (Karpun); Chicago (Granitza 2, Alonso, Huson)
4-3 (W) Tampa Bay (Van Der Veen, Rojas, Karpun, Gerber); Chicago
(Seninho 2, Granitza)

Playoffs:

1978: 3-1 (W) Tampa Bay (Marsh 2, Wegerle); Chicago (Granitza)

1984 Schedule: Game #6, June 1, 8 p.m. at Tampa Bay Game #7, June 3, 2:30 p.m. at Chicago Game #23, September 7, 8 p.m. at Tampa Bay

Sting History:

1975 - Joined league as Chicago Sting 1976 - Northern Division Champion

1980 - Central Division Champion

1981 - Central Division Champion; League Champion



NEW YORK COSMOS

44 East 50th Street New York, New York 10022

Office Phone (212) 308-1410
After Hours Phone . (212) 308-1418
Pressbox (201) 933-2020
General Manager . Theres Manager General Manager. . Thomas Werblin President Rafael De La Sierra Head Coach Eddie Firmani PR Director Mark Bridger (212) 749-7081(H)

Fastern Division . . . Eastern Colors . . . Royal Blue, Yellow, White Stadium . Giants Stadium/Artificial

All time Record - Regular Season 11-6 New York; Playoffs 4-2 New York

1975: 1-0 (W) Tampa Bay (Scullion)

5-1 (W) Tampa Bay (Smethurst 3, Best, Scullion); New York (Field) 4-5 (L) Tampa Bay (Best 3, Smethurst); New York (Pele 2, Eddy. Mifflin)

4-2 (W) Tampa Bay (Wegerle 2, Anderson, Marsh); New York (Field, 1977: Beckenbauer)

1-3 (L) Tampa Bay (McLeod); New York (Pele 3) 2-5 (L) Tampa Bay (Marsh, McLeod); New York (Chinaglia 2, Etherington, Hunt, Bogicevic) 1978

1-2 (L) Tampa Bay (Anderson); New York (Chinaglia 2)
3-2 (W) Tampa Bay (Baralic 2, Fabbiani); New York (Chinaglia 2)
3-4 (L) Tampa Bay (Baralic 2, Fabbiani); New York (Chinaglia, 1979:

Alberto, Davis, Liveric)

2-4 (L) Tampa Bay (Roberts, Wegerle); New York (Chinaglia 2, 1980: Romero, Liveric) 4-3 (SOW) Tampa Bay (Fabbiani 2, Roberts, SO); New York (Chinaglia 2, Seninho)

1-4 (L) Tampa Bay (Fabbiani); New York (Cabanas, Davis, Chinaglia,

over goal)
2-1 (W) Tampa Bay (Kozic, Worthington); New York (Chinaglia)
0-2 (L) New York (Borja, Bogicevic)
0-2 (L) New York (Moyers, Hunt)

1982:

4-5 (L) Tampa Bay (Rojas, Tatu, Allardyce, Karpun); New York (Cabanas 3, Moyers, Bogicevic) 1983: 1-3 (L) Tampa Bay (Lacevic); New York (Bogicevic, Cabanas, Movers)

Playoffs:

1981:

1981:

1976:

3-1 (W) Tampa Bay (Smethurst, Scullion, Marsh); New York (Pele) 0-3 (L) New York (Pele 2, Chinaglia) 1-3 (L) Tampa Bay (Mirandinha); New York (Tueart 2, Chinaglia) — 1978: Soccer Bowl

3-6 (L) Tampa Bay (Fernando 2, Roe); New York (Wegerle 2, DiBernardo, Bogicevic, Van Der Elst, Buljan) 3-2 (SOW) Tampa Bay (Fernando, McLeod, SO); New York (larusci, Romero)

0-2 (L) New York (Rijsbergen, Chinaglia)

1984 Schedule: Game #2, May 13, 3 p.m. at New York Game #4, May 26, 8 p.m. at Tampa Bay Game #13, July 11, 9 p.m. at New York

Cosmos History:

1971 - Joined league as the New York Cosmos

1972 - League Champions

1977 - Atlantic Conference Champions, League Champions

1978 - Eastern Division Champions, National Conference Champions, League Champions

1979 - Eastern Division Champions 1980 - Eastern Division Champions, National Conference Champions, League Champions

1981 - Eastern Division Champions, Soccer Bowl Finalist 1982 - Eastern Division Champions, League Champions

1983 - Eastern Division Champions



TORONTO BLIZZARD

720 Spandina Ave. Suite 409 Toronto, Ontario M5S2T9

Office Phone (416) 968-6421	PR Director
Pressbox Phone(416) 593-8978	
President Clive Toye	Division
Vice President Carol Marshall	Colors Red
Head Coach Bob Houghton	Stadium Var
Assistant Coach Dave Turner	Capacity

PR Director	Pat Surphlis
	(416) 499-1884(H)
Division	Eastern
Colors	. Red, White, Reflex Blue
Stadium	. Varsity Stadium/Grass
Capacity	22,000

All Time Record — Regular Season 9-6 Tampa Bay; Playoffs 1-1

1975: 1-3 (L) Tampa Bay (Smethurst); Toronto (Vieri, Ferreira, Polak)
1976: 0-2 (L) Toronto (Iarusci, Juricko)
4-1 (W) Tampa Bay (Marsh 2, Lindsay, Smethurst); Toronto (Pilas)
1977: 0-4 (L) Toronto (Zutelija, Roe, Ivair, Iarusci)

2-0 (W) Tampa Bay (Auguste, Robb)

1978: 2-1 (W) Tampa Bay (Wegerle, Fink); Toronto (Smolcic)
5-1 (W) Tampa Bay (Robb 3, Paddon, McGuire); Toronto (Vujkovic)

1979: 7-1 (W) Tampa Bay (McLeod 2, Baralic 2, Van Der Veen, Connell, MacWilliams); Toronto (Budd)

1-2 (L) Tampa Bay (Baralic); Toronto (Gibbs, Franks)

1980: 4-1 (W) Tampa Bay (McLeod 2, Wegerle, Van Der Veen); Toronto (Busby)
5-1 (W) Tampa Bay (Fabbiani 2, Baralic, McLeod, Wegerle); Toronto

(Calvert) 1981: 4-3 (W) Tampa Bay (McLeod, Wegerle, Van Der Veen, Fabbiani); Toronto (Robertson, Jomo Sono, Julius Sono)

1-0 (W) Tampa Bay (Fernando)

1982: 1-2 (OTL) Tampa Bay (Nogly); Toronto (Franks, Byrne)
2-9 (L) Tampa Bay (Van Der Beck, Droege); Toronto (Roberts 3, Ace
3, Nicholl, Fairclouth, Merrick)

983: 1-3 (L) Tampa Bay (Tatu); Toronto (Calvert, Roberts, Byrne)

0-3 (L) Toronto (Roberts, Byrne, Calvert)

Playoffs:

1975: **1-0 (W) Tampa Bay (Best)** 1976: **0-2 (L) Toronto (Eusebio, Polak)**

1984 Schedule: Game #9, June 22, 8 p.m. at Tampa Bay Game #12, July 8, 6:30 p.m. at Toronto Game #24, September 9, 6:30 p.m. at Toronto

Blizzard History:

1971 - Joined league as Toronto Metro/Croatia

1976 - Atlantic Conference Champions, League Champions

1977 - Renamed Toronto Metros, Northern Division Champions

1979 - Renamed Toronto Blizzard

1983 -



GOLDEN BAY EARTHQUAKES

800 Charcot Avenue Suite 100 San Jose, CA 95131

Office Phone (408) 946-5020
After Hours (408) 946-5288
Pressbox Phone (408) 289-1694
President Michael D'Addio
Vice President Carl Berg Peter Bridgewater
Head Coach Don Popovic

PR Director Kevin Diamond
(415) 332-7141(H)
Division Western
Colors Red, White, Black
Stadium Spartan/Grass
Capacity 21,406

All Time Record — Regular Season 7-6 Golden Bay

1977: 4-1 (W) Tampa Bay (Smethurst 2, Marsh, Robb); San Jose (Pavlovic)

1978: 3-4 (SOL) Tampa Bay (Marsh 2, Robb); San Jose (Ressel, Child, Mitic, SO)

0-1 (L) San Jose (Ressel)

1979: 3-2 (SOW) Tampa Bay (Fabbiani, Marsh, SO); San Jose (Child, Versen)

1980: 4-1 (W) Tampa Bay (Fabbiani 2, Roberts, Baralic); San Jose (Licinar) 3-0 (W) Tampa Bay (McLeod, Fabbiani, Olivera)

1981: 1-2 (L) Tampa Bay (Worthington); San Jose (Jorvath, Crescitelli)
4-2 (W) Tampa Bay (Worthington 3, Moss); San Jose (Best, Perez)

1982: 2-6 (L) Tampa Bay (Fernando, Zequinha); San Jose (Dangerfield 2, Powell, Crescitelli, Etherington, Hilaire)

2-1 (OTW) Tampa Bay (Fernando, Nogly); San Jose (Hamilton) 1983: 0-1 (L) Golden Bay (Goossens)

1-2 (OTL) Tampa Bay (Nogly); Golden Bay (Goossens 2)
1-2 (OTL) Tampa Bay (Rojas); Golden Bay (Goossens, Ingram)

1984 Schedule: Game #10, June 30, 11 p.m. at Golden Bay Game #11, July 4, 7 p.m. at Tampa Bay Game #22, August 29, 8 p.m. at Tampa Bay

Earthquake History:

1974 - Joined league as the San Jose Earthquakes

1976 - Southern Division Champions

1982 - Became Golden Bay



MINNESOTA STRIKERS

8100 Cedar Avenue South Suite 115 Bloomington, Minnesota 55420

PR Director Conrad Smith (612) 894-3987(H) Division Western Colors Red, Yellow, Black Stadium Metrodome/Artificial Capacity 61,060

All Time Record — Regular Season 14-11 Tampa Bay; Playoffs 3-1 Tampa Bay

1975:

1-0 (W) Tampa Bay (Smethurst) 0-2 (L) Miami (David, Jordan) 5-1 (W) Tampa Bay (Smethurst 2, Best, Sissons, Connell); Miami (Davis)

1976:

2-1 (W) Tampa Bay (Smethurst 2); Miami (Sharp)
4-1 (W) Tampa Bay (Scullion 3, Marsh); Miami (Rosul)
1-0 (W) Tampa Bay (Marsh)
2-3 (L) Tampa Bay (Wegerle, Robb); Ft. Lauderdale (Proctor, Fowles, 1977:

Nanchoff)

3-2 (OTW) Tampa Bay (Marsh 3); Ft. Lauderdale (Vanninger, Ridley)
2-1 (W) Tampa Bay (Wegerle, McLeod); Ft. Lauderdale (Hudson)
2-1 (W) Tampa Bay (Marsh 2); Ft. Lauderdale (Whittle)
1-2 (OTL) Tampa Bay (Baralic); Ft. Lauderdale (Cubillas, Mueller)
2-1 (OTW) Tampa Bay (McLeod, Baralic); Ft. Lauderdale (Cubillas)
1-0 (W) Tampa Bay (Wegerle) 1979:

1980:

1981:

1-0 (SOW) Tampa Bay (SO)
2-3 (OTL) Tampa Bay (Olivera, McLeod); Ft. Lauderdale (Meschbach, Mueller, Cubillas)
0-1 (L) Ft. Lauderdale (Mueller)
3-2 (W) Tampa Bay (Moss 2, Fernando); Ft. Lauderdale (Segota,

Cubillas)

2-3 (L) Tampa Bay (Fernando, Zequinha); Ft. Lauderdale (Kidd 2, 1982: own goal) 3-2 (W) Tampa Bay (Ferando, Connell, Oliveira); Ft. Lauderdale (Kidd, Holzenbein) 4-2 (W) Tampa Bay (Nogly, Tatu, Fernando, DeBrito); Ft. Lauderdale

(Hudson, Meschbach) 1-2 (L) Tampa Bay (Nogly); Ft. Lauderdale (Kirschner, Kidd) 3-4 (L) Tampa Bay (Tatu, Fernando, Nogly); Ft. Lauderdale (Cubillas 1983: 3. Segota) 2-3 (L) Tampa Bay (Baralic 2); Ft. Lauderdale (Villa 2, Hudson)
1-2 (L) Tampa Bay (Tatu); Ft. Lauderdale (Segota, Kidd)
0-5 (L) Ft. Lauderdale (Kidd 4, Segota)

Playoffs:

1975: 3-0 (W) Tampa Bay (Scullion, Smethurst, Boyle) 1978: 2-3 (L) Tampa Bay (Robb, McLeod); Ft. Lauderdale (Whittle, Irving, Best)

3-1 (W) Tampa Bay (Anderson, Robb, Wegerle); Ft. Lauderdale (Irving) (SOW) Tampa Bay mini-game

1984 Schedule: Game #1, May 5, 8 p.m. at Tampa Bay Game #5, May 28, 8 p.m. at Minnesota Game #15, July 18, 8 p.m. at Tampa Bay

Striker History: 1974 - Joined league as Miami Toros, Eastern Division Champion Soccer Bowl Finalist

1977 - Became Ft. Lauderdale Strikers, Eastern Division Champion

1980 - American Conference Champions, Soccer Bowl Finalist

1982 - Southern Division Champions 1984 - Became Minnesota Strikers



SAN DIEGO SOCKERS

9449 Friars Road San Diego, CA 92108

Office Phone (619) 280-4625	PR Director Randy Hahn
After Hours (619) 280-4661	(619) 583-7101(H)
Pressbox Phone (619) 280-1448	Division Western
Chairman Robert W. Bell	Colors Blue, Yellow
President Jack Daley	Stadium Jack Murphy/Grass
Head Coach Ron Newman	Capacity
Assistant Coach Johan Aarnio	

All Time Record — Regular Season 10-7 Tampa Bay; Playoffs 5-4 Tampa Bay

1975: 2-1 (W) Tampa Bay (Boyle, Smethurst); Baltimore (Henderson) 6-1 (W) Tampa Bay (Sissons 3, Scullion 2, Smethurst); Baltimore (Henderson) 4-0 (W) Tampa Bay (Smethurst 2, Sissons, Lindsay)

1976: 2-0 (W) Tampa Bay (Lindsay, Scullion)

1977: 4-1 (W) Tampa Bay (Smethurst, Auguste, Marsh, Alston): Las Vegas (Neumann)

1978: 4-1 (W) Tampa Bay (Marsh 2, Paddon, Robb); San Diego (Veee) 0-1 (L) San Diego (McCall)

1979: 1-0 (W) Tampa Bay (Fabbiani)

1980: 2-0 (W) Tampa Bay (Anderson, Bailey) 0-3 (L) San Diego (Sanon 2, Sanchez)

1981: 1-2 (L) Tampa Bay (Van Der Beck); San Diego (Stojanovic, Hilkes) 3-4 (OTL) Tampa Bay (Anderson, Moore, Moss); San Diego (Stajanovic 3, Veee)

1-2 (L) Tampa Bay (Fernando); San Diego (Hilkes 2) 1982:

3-1 (W) Tampa Bay (Tatu, Fernando, own goal); San Diego (Coker)

4-0 (W) Tampa Bay (Tatu 2, Nogly, Kozic) 1983 0-2 (L) San Diego (Denya, Wieczorkowski)

1-9 (L) Tampa Bay (Karpun); San Diego (Denya 4, Coker 2, Heale 2, Fernandez)

Playoffs:

1978: 1-0 (W) Tampa Bay (Auguste)

1-2 (L) Tampa Bay (Anderson, P.); San Diego (Harsanyi, McCall)

1-0 (W) Tampa Bay (Marsh) mini-game

1-2 (L) Tampa Bay (McLeod); San Diego (Wieczorkowski, Cuellar) 3-2 (SOW) Tampa Bay (Marsh, Wegerle, SO); San Diego (Coker,

1-0 (W) Tampa Bay (Grnja) mini-game 3-6 (L) Tampa Bay (Baralic 2, Fabbiani); San Diego (Rohmann 2, Willrich 2, Veee, Sanchez)

6-0 (W) Tampa Bay (McLeod 4, Van Der Veen, Baralic)

1-2 (SOL) Tampa Bay (Wegerle); San Diego (Sanchez, SO) minigame

1984 Schedule: Game #14, July 14, 10 p.m. at San Diego Game #17, July 28, 8 p.m. at Tampa Bay Game #18, August 12, 4 p.m. at San Diego

Sockers History:

1974 - Joined league as the Baltimore Comets

1976 - Became the San Diego Jaws

1977 - Became the Las Vegas Quicksilvers

1978 - Became the San Diego Sockers

1978 - Western Division Champions

1979 - Western Division Champions

1981 - Western Division Champions



TULSA ROUGHNECKS

6511 Fast 44th Street Tulsa, 0K 74145

Office Phone (918) 663-1133 Pressbox Phone . . . (918) 582-1905 General Manager Noel Lemon President Mark Savage Head Coach Wim Suurbier

PR Director Jim Back (918) 581-4809(H) Division Western Colors Yellow, Blue Stadium Skelly/Artificial

All Time Record — Regular Season 8-6 Tampa Bay

1975: 4-0 (W) Tampa Bay (Smethurst, Best, Garber, Quraishi)

1976: 1-0 (SOW) Tampa Bay

4-3 (SOW) Tampa Bay (Robb, Alston, Anderson); Hawaii (Tinnion, 1977: Holland, Kodelja) 3-0 (W) Tampa Bay (McLeod 2, Fink)

1978:

1980: 3-1 (W) Tampa Bay (Fabbiani 2, Van Der Beck); Tulsa (Edvaldsson)

1981: 0-2 (L) Tulsa (Morrone, own goal)

1982: 3-1 (W) Tampa Bay (Fernando 2, Zequinha); Tulsa (Abrahams)

2-0 (W) Tampa Bay (Zequinha, own goal)

0-2 (L) Tulsa (Moreland, Abrahams) 0-3 (L) Tulsa (Abrahams 2, Krupa)

4-3 (W) Tampa Bay (Nogly, Rojas, Tatu, Connell); Tulsa (Futcher, 1983: Abrahams, Belfiore)

0-1 (L) Tulsa (Abrahams)

1-4 (L) Tampa Bay (Van Der Veen); Tulsa (Wallace 2, Krupa, Pesa)

1-3 (L) Tampa Bay (McLeod); Tulsa (Abrahams 2, Pesa)

1984 Schedule: Game #8, June 9, 9 p.m. at Tulsa Game #16, July 21, 8 p.m. at Tampa Bay Game #20, August 18, 8 p.m. at Tampa Bay

Roughneck History:

1975 - Joined league as the San Antonio Thunder

1977 - Became Team Hawaii

1978 - Became Tulsa Roughnecks

1983 - Southern Division Champions/League Champions



VANCOUVER WHITECAPS

4190 Lougheed Hwy. Suite 100 Burnaby, B.C. V5C6A8

Office Phone (604) 291-8811	PR Director Jack Leonard
After Hours (604) 291-8812	(604) 941-7578(H)
Pressbox (604) 661-7396	Division Western
(604) 661-7397	Colors Reflex Blue, Cyan Blue,
General Manager Colin Fleming	Red, White
Head Coach Alan Hinton	Stadium B.C. Place/Artificial
Assistant Coach Derek Possee	Capacity

All Time Record — Regular Season 7-1 Vancouver; Playoffs 2-1 Tampa Bay

1977: 1-2 (L) Tampa Bay (Smethurst): Vancouver (Possee, Taylor)

1978: 0-1 (L) Vancouver (Hector)

1980: 3-2 (W) Tampa Bay (Fabbiani 2, Wegerle); Vancouver (Whymark, Bolitho)

1981: 1-3 (L) Tampa Bay (Kozic); Vancouver (Gray, Valentine, Hankin) 1982: 0-3 (L) Vancouver (Gray 2, Hankin)

2-5 (L) Tampa Bay (Babington, McLeod); Vancouver (Lorimer 2. Gray, Valentine, Hankin)

1983: 1-2 (L) Tampa Bay (Rojas); Vancouver (Watson, O'Brien) 1-4 (L) Tampa Bay (Gerber); Vancouver (Valentine 2, Cross, own goal)

Playoffs:

1-2 (L) Tampa Bay (Van Der Veen); Vancouver (Whymark 2) 1979: Soccer Bowl

1981: 4-1 (W) Tampa Bay (Kozic, Moore, Moss, Worthington); Vancouver (Valentine) 1-0 (W) Tampa Bay (Moss)

1984 Schedule: Game #3, May 18, 8:00 p.m. at Tampa Bay Game #19, August 15, 10:30 p.m. at Vancouver Game #21, August 26, 10:30 p.m. at Vancouver

Whitecap History:

1974 - Joined league as the Vancouver Whitecaps

1978 - Western Division Champions

1979 - Western Division Champions, National Conference Champions, League Champions

1981 - Northwest Division Champions 1983 - Western Division Champions

Bay Area Media Directory

Daily Newspapers

St. Petersburg Times (AM), Circ: 288,234, P.O. Box 1121, St. Petersburg, FL 33731. SE - Hubert Mizell, BW - Mark Johnson, w - 893-8123, h - 577-6459, BW - Rui Farias, h - 525-1437

Tampa Tribune (AM), Circ: 222,488, P.O. Box 191, Tampa, FL 33602. SE - Tom McEwen, BW - Dick Mudry, w - 272-7840, h -

238-2800, Bill Fay, w - 272-7852 Orlando Sentinel (AM), Circ: 212,412, P.O. Box 2833, Orlando, FL 32802. SE - Larry Guest, BW - Barry Cooper, w - 420-5000, h -277-5051, Col - Jerry Green

Sarasota Herald Tribune (AM), Circ: 92,600, P.O. Box 1719, Sarasota, FL 33578. SE - John Brockman, BW - John

Brockman, w - 223-3186, h - 377-0894

The Lakeland Ledger (AM), Circ: 63,400, P.O. Box 408, Lakeland, FL 33802. SE - John Valerino, BW - Randy Miranda, w 687-7010, h - 683-6232

Clearwater Sun (AM), Circ: 40,972, P.O. Box 2078, Clearwater, FL 33517. SE - Don McMullen, BW - Bill Bullion, w - 462-2195, h -

796-4637

St. Petersburg Evening Independent (PM), Circ: 38,409, P.O. Box 1121, St. Petersburg, FL 33731. SE - Bob Chick, BW - Randy Beard, w - 893-8562, h - 321-7083

Bradenton Herald (AM), Circ: 25,460, P.O. Box 921, Bradenton, FL 33506. SE - Richard Hubbard, BW - Bob Harbaum, w - 748-0411, h - 875-2790

Weekly Newspapers

Neighbor Newspapers, Circ: 170,000, 109 Brush St., Tampa, FL 33602. SE - Charles Anrecio, 223-9711

Temple Terrace Beacon (North Tampa Independent & Lutz Party Line), Circ: 45,000, 119 Bullard Parkway, Temple Terrace, FL 33687. SE - Mark Dreps, w - 988-9175

Tampa Interbay Record, Circ: 25,000, 3220 S. Dale Mabry, Tam-

pa, FL 33629. SE - Joe Rodriguez, w - 837-8304

Carrollwood News, Circ: 25,000, 4341 B Gunn Hwy., Tampa, FL

33688. SE - Duane Davis, w - 963-2660

Largo Sentinel, Circ: 21,620, 424 W. Bay Drive, Largo, FL 33294-0303. SE - Jack Lipsey, w - 581-2600.

La Gaceta, Circ: 18,230, P.O. Box 5536, Tampa, FL 33675. SE -

Fortune Bosco, w - 877-7778.

Tarpon Springs Herald, Circ: 15,500, 106 E. Tarpon, Tarpon Springs, FL 33589. SE - John Pyros, w - 937-2538.

Press Associations

Associated Press, P.O. Box 191, Tampa, FL 33601, 223-3270. Kay Masters 893-8536, Fred Goodall 223-3270, State Phone #1-800-432-7832.

United Press International, P.O. Box 191, Tampa, FL 33601. Orval Jackson, w - 228-8752, (Photo - Bob East 229-8779), State

Phone #1-800-432-9068.

Television

WTVT - TV CBS - Channel 13), P.O. Box 22013, Tampa, FL 33622, 876-1313. SD - Andy Hardy, R - Carol Sadler, Nick Billias, Ron

WXFL - TV (NBC - Channel 8), P.O. Box 1410, Tampa, FL 33602, 229-7781. SD - Dick Crippen, R - Gayle Sierens, Tony Edwards,

Charlie Tuggle.

WTSP - TV (ABC - Channel 10), P.O. Box 10,000, St. Petersburg, FL 33733, 224-9877. SD - Kenn Broo, R - Jerry Johnson, Rick Schwartz

WEDU-TV (PBS - Channel 3), 1300 N. Boulevard, Tampa, FL 33607,

253-2736. SD - Jim Stasko.

WTOG - TV Independent - Channel 44), P.O. Box 20144, St. Petersburg, FL 33742, 223-7471. SD - Randy Scott.

WUSF - TV (University - Channel 16), 4202 Fowler Ave., Tampa, FL

33620, 974-2215. SD - Lisa Cunningham.

Radio

WAMA (860 AM), 5203 N. Armenia Ave., Tampa, FL 33603, 879-8600, Carlos Waber.

WDAE (1250 AM), 504 Reo, Tampa, FL 33609, 876-0455, Mark Champion.

WFLA (970 AM), 801 E. Jackson St., Tampa, FL 33602, 228-9797, Tedd Webb.

WLFW (680 AM), 9549 Koger Blvd., Suite 200, St. Petersburg, FL 33702, 229-6089

WPAS (1400 AM) P.O. Box 3009, Zephyrhills, FL 34283, 782-1418, Kenny Rodman.

WPLA (910 AM), P.O. Drawer J, Plant City, FL 33566, 689-0383, Dick Shiflett.

WPLP (570 AM), P.O. Box 570, Pinellas Park, FL 33565, 223-1744, Jim Louk

WRBQ (1380 AM), 5510 Gray St., Tampa, FL 33609, 879-1420, Dick Crippen, Gayle Sierens.

WRXB (1590 AM), 3000 34th St. S., Suite B206, St. Petersburg, FL. 33711, 223-5764, Valorie Flowers.

WSST (800 AM), P.O. Box 800, Largo, FL 34294, 581-9424, Bill Rowan

WSUN (620 AM), 201 2nd Ave. N., St. Petersburg, FL 33701, 224,0700, Kevin Miller.

WTAN (1340 AM), 200 Pierce, Clearwater, FL 33516, 461-1341.
WYIS (1110 AM), 311 112th Ave. NE, St. Petersburg, FL 33702, 224-0708, Gary Benjamin.
WTMP (1150 AM) P.O. Box 1101, Tampa, FL 33601, 626-4108,

Tom Hankenson.

WTYM (1300), 228 Bullard Parkway, Tampa, FL 33617, 254-1300, Jose Rodrigues. WYOU (1550 AM), 1335 W. Cass St., Tampa, FL 33606, 253-6071,

Jorge Riopdre. WDUV (103.3 FM), P.O. Box 240, Bradenton, FL 33506, 746-9173,

David McKeever. WIQI (100.7 FM), 101 N. Tampa, St., Tampa, FL 33602, 229-1991,

Judd Otis. WMGG (95.7 FM), 51 S. Main Ave., Clearwater, FL 33575, 228-9666, Chary Southmayd.

WMNF (88.5 FM), 3838 Nebraska Ave., Tampa, FL 33606,

226-3003, Linda Reisinger. **WQYK** (99.5 FM) P.O. Box 20087, St. Petersburg, FL 33742,

224-0183, Rita Ciccarello. WRBQ (104.7 FM), 5510 Gray St., Tampa, FL 33609, 879-1420,

Dick Crippen, Gayle Sierens. **WSRZ** (102.5 FM), 4306 N. Tamiami Trail, Sarasota, FL 33580, 988-7131, Norm Hale.

988-7131, Norm Hale. **WUSF** (89.7 FM), 4202 E. Fowler, Tampa, FL 33620, 974-2215, Ann

Muchmore. WWBA (107.3 FM), P.O. Box 22,000, St. Petersburg, FL 33742, 229-8650, Leon Patterson.

WYNF (94.9 FM), 504 Reo St., Tampa, FL 33609, 876-0455, Jack Strapp

WZNE (97.9 FM), P.O. Box 4809, Clearwater, FL 33518, 224-0742, Roger Christy.

For Your Information

Major Airlines Air Canada Air Florida Delta Eastern	800/432-3561 800/432-8505 813/879-5800 813/877-8811	Pan Am Northwest Orient TWA United	813/229-0951 813/885-7811 813/229-7961 813/223-1751
Taxi Service United	813/253-2424	Yellow	813/253-0121
Car Rental Avis Budget Greyhound	813/883-3500 813/877-6051 813/876-1341	Hertz National Exchange	813/883-3350 813/876-3164 813/870-2626
Restaurants 10 Beach Drive Bern's Cafe Pepe Columbia Crawdaddy's	813/894-6394 813/251-2421 813/253-6501 813/248-4961 813/885-7407	Malios Old Swiss House (at Busch Garde Steakout Yankee Trader (at Bay Harbor	813/879-5971 813/886-0562

Rowdies Ticket Prices

Individual Game Tickets

\$3.00 Children (15 & Under or Sr. Citizens 55 & over/Goalview \$3.50 Children (15 & Under or Sr. Citizens 55 & over/Sideline

\$4.00 Children (15 & Under or Sr. Citizens 55 & over/Center Circle

\$6.00 Adult/Goalview

\$7.00 Adult/Sideline

\$8.00 Adult/Center Circle

\$14.00 Family Plan (2 Adults, 2 Children) Goalview

\$18.00 Family Plan (2 Adults, 2 Children) Sideline \$21.00 Family Plan (2 Adults, 2 Children) Center Circle

Season Tickets

\$62.00 Adult/Goalview

\$88.00 Adult/Sideline

\$99.00 Adult/Center Circle

\$170.00 Family Plan (2 Adults, 2 Children) Goalview

\$229.00 Family Plan (2 Adults, 2 Children) Sideline

\$259.00 Family Plan (2 Adults, 2 Children) Center Circle

Rowdies 1984 Schedule

Sat.	May 5	Minnesota Strikers	8:00 P.M.
Sun.	May 13	New York Cosmos	3:00 P.M.
Fri.	May 18	Vancouver Whitecaps	8:00 P.M.
Sat.	May 26	New York Cosmos	8:00 P.M.
Mon.	May 28	Minnesota Strikers	8:00 P.M.
Fri.	June 1	Chicago Sting	8:00 P.M.
Sun.	June 3	Chicago Sting	2:30 P.M.
Wed.	June 6	VFB Stuttgart	8:00 P.M.
Sat.	June 9	Tulsa Roughnecks	9:00 P.M.
Wed.	June 13	Hull City	8:00 P.M.
Sat.	June 16	Stoke City	8:00 P.M.
Fri.	June 22	Toronto Blizzard	8:00 P.M.
Sat.	June 30	Golden Bay Earthquakes	11:00 P.M.
*Wed.	July 4	Golden Bay Earthquakes	7:00 P.M.
Sun.	July 8	Toronto Blizzard	6:30 P.M.
Wed.	July 11	New York Cosmos	9:00 P.M.
Sat.	July 14	San Diego Sockers	10:00 P.M.
Wed.	July 18	Minnesota Strikers	8:00 P.M.
Sat.	July 21	Tulsa Roughnecks	8:00 P.M.
Sat.	July 28	San Diego Sockers	8:00 P.M.
Sun.	Aug. 12	San Diego Sockers	4:00 P.M.
Wed.	Aug. 15	Vancouver Whitecaps	10:30 P.M.
Sat.	Aug. 18	Tulsa Roughnecks	8:00 P.M.
Sun.	Aug. 26	Vancouver Whitecaps	10:30 P.M.
Wed.	Aug. 29	Golden Bay Earthquakes	8:00 P.M.
Fri.	Sept. 7	Chicago Sting	8:00 P.M.
Sun.	Sept. 9	Toronto Blizzard	6:30 P.M.

^{*}All Home games 8:00 P.M. except for Fourth of July—7:00 P.M. Home Games—Bold/All times—Eastern Daylight

Tampa's Unique Reflection of Your Good Taste

Steinbrenner's Bay Harbor Inn.
Tampa's only luxury beachfront resort
hotel. Here you'll find all the
luxuries you'd expect, plus the extra
amenities and personal attention that will
make your visit here a rare
and memorable pleasure.

- Airport limousine service
- Sandy beach
- Heated pool
- Tennis
- Sailing and fishing
- Gourmet waterfront dining and entertainment at the fabulous Yankee Trader Restaurant and Lounge
- Located 10 minutes from Tampa International Airport and downtown Tampa

Next time, pamper yourself. At Steinbrenner's Bay Harbor Inn.

MAJOR CREDIT CARDS ACCEPTED



A NEW YORK YANKEE PROPERTY